

District Governor Carol Burdette P.O. Box 493 Pendleton, SC 29670 864-934-5143 DG2018@Rotary7750.org

JANUARY 2019 WWW.ROTARY7750.ORG

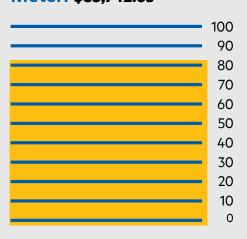
JANUARY: Vocational Service Month FEBRUARY: Peace and Conflict Prevention/

Resolution Month





CART Challenge Progress Meter: \$83,742.63



New CART Champions

These Rotarians are the most recent to have given at least \$1,000 to the CART Fund to support Governor Carol's challenge for us to raise at least \$100,000 by April. Delynn Barnes - Twin City of Batesburg Leesville Patrick White - Fort Mill Ben Ficklin - Fort Mill



What gift was Lorraine giving on Christmas Eve? See inside.



CLUBS SUPPORT BOOK COLLECTION PROJECT FOR RIPPLE OF ONE PROGRAM

Some of the Rotary clubs in Oconee and Pickens Counties contributed to the annual book drive that benefits the children in the Ripple of One program. More than 285 of the books collected went to children ages 5 to 11 who learn such life skills as earning, saving and preparing for the future at the Ripple of One center at the Seneca Presbyterian church.

Pictured from left are Kris Irmiter with Clemson Calhoun Rotary Club, Magan Luzzi, community outreach coordinator for Ripple of One, Ralph Nix, literacy chairman for the Seneca Rotary Club and David Williams, with Golden Corner Rotary Club.

Happy New Year: Clubs have done/will do amazing things

BY DG CAROL BURDETTE

I don't know about you, but I can hardly believe that 2018 is now in the history books, but for me it has been one of the most rewarding of my life.

As I look back I have enjoyed so much...Rotary, my family, my job, my friends, reading sprinkled with a little bit of travel.

Spending time with all of you as I visited your clubs was special. You are doing amazing things to help make your communities better, and I can't say enough about your generosity to make the world a better place through The Rotary Foundation. I

am thrilled with your "coins" for Alzheimer's research. I am so pleased at how you have responded to the challenge of raising \$100,000 this year...we're going to do it.

Looking to 2019: there is still much work to be done to finish off this very successful Rotary year we've started!!! Presidents, please look at the goals you set for your club this year and lead your club to victory!! Rotarians, please share your Rotary story and ask others to join your clubs; continue your giving to The Rotary Foundation, Polio eradication, CART

D7770 SAYS THANKS FOR THE HURRICANE RECOVERY ASSISTANCE

During the year our neighboring district (7770) was hit by hurricanes. Thanks to our District Finance Committee, I presented a check for \$2500 to them. I thought if we were going to help anyone, helping our fellow South Carolinians was the right thing to do.

7770 District Governor David Tirard sent me a thank you note saying that our money is going to the North Myrtle Beach area. It was used in conjunction with some other donations to help build a kitchen that is being used to feed hundreds of people displaced by the storms who still cannot cook at home along with feeding the many volunteers that keep working to help the area recover. Recovery efforts are likely to take years.

and please keep up those amazing service projects. I look forward to visiting as many of your clubs again as possible.

DISTRICT CONFERENCE 2019 MAY 17-29 IN CLEMSON

Oh yeah, one more thing...make plans to attend the very best All Club Conference ever. It is May 17th, 18th and 19th at the Madren Center in Clemson, and will open with keynote speaker Dabo Sweeney, coach of the Clemson Tigers.



Since 1988, we've seen a worldwide reduction in polio cases of 99.9%. In 2018, we saw wild polio cases in two countries, Afghanistan and Pakistan.



GOVERNOR CLASSMATES REUNITED

PDG Bob Squaltriglia, member of the Rotary Club of Fort Mill, was happy to see past RI president Ron Burton at the Foundation Banquet in Spartanburg on Nov. 29. The two were Governor classmates in 1987-88, when the theme was Rotarians United in Service—Dedicated to Peace. Chuck Keller was RI president that year.



Membership Notes

CRITICAL KEYS TO DEVELOPMENT AND RETENTION

BY IPDG ED IRICK

D7750 Membership Chair 864-420-1052 | dg2017@rotary7750.org

As we begin the second half of this Rotary Year,
I want to take this opportunity to highlight two
aspects of membership that in, many cases, do not
receive the emphasis they require. Development
and retention of members require as much
attention as does recruiting. By focusing on all
three, our clubs will become stronger, healthier,
and more vibrant

DEVELOPMENT:

Each member possesses a different level of Rotary knowledge and experience. Therefore, every Rotarian is always in the development phase.

The club leadership should continuously monitor the involvement of its membership and ensure that opportunities for further development are made available.

Participation at the District Conference,
District Mid-year Review, and District Training
Assemblies are key to the development of
Rotarians.

Participation in club projects and selfeducation are critical aspects of development. If all Rotarians in the club increase their participation and expand their knowledge of Rotary, the club will become more effective.

Board's role in development and retention

The club's board plays an active and critical role in development and retention. Some of the board's responsibilities for development and retention are to:

- Provide ongoing education and orientation of all current members
- Ensure high quality programs
- Seek new and varied venues to publicize the club
- Present meaningful and interesting programs
- Develop fun-filled and meaningful service projects designed to get every club member involved during the Rotary year
- Ensure good communication between Rotarians and club leadership
- Have fun (include families and invite guests).

RETENTION:

Retention is tied to development. Member involvement in the club's activities and increased member knowledge of Rotary are also keys to retention.

We must be attuned to the fact that some members may be leaning towards dropping out of Rotary and, therefore, we must be proactive in efforts to retain them. The last thing we want is to lose a Rotarian due to a misunderstanding or unknown/unresolved problem.

If a Rotarian is fully engaged with his or her club, he or she is more likely to remain in the club.





NEW MEMBER AT YORK

New member Shannon Carrigan was welcomed into the York Rotary Club by President Amy Hagner



Contributions from the October & November Happy Jar went to the York DSS Empty Stocking Fund. President Elect-elect Chris Liles presented a check for \$341 to Kendra McCray, Dianne Stevenson, and Lynn Wallace. Kendra spoke briefly explaining what the funds provided at Christmas for foster children.

Baucom Nursery again made a delivery of around 100 poinsettias for one of the York Rotary's annual fundraisers. Proceeds go toward special projects the club supports during the year. Rotary helpers pictured are (L to R): Greg Greiner, Jim Hodnett, Maria Duncan, Russell Propst and Tom Sherer.



Deadline for FEBRUARY newsletter is Jan. 25.

Send items to newsletter editor Sue Poss, editor@rotary7750.org.

Articles received after January 25 will be used in March.





CLEAN SWEEP BY TEAM PLEASANTBURG

Members of the Rotary Club of Pleasantburg participated in the Palmetto Pride Adopt-a-Highway program.

The team, ably led by Donnie Lasenbery, met at Tommy's Country Ham House for breakfast and good Rotary fellowship before setting out to pick up litter along Stone Avenue in Greenville.

Pictured with some of the street debris are (left to right) Donnie Lasenbery, Tracy Tiddy, Keith Westbury, Henry Dupre, and Bill McCann.



GREENWOOD/EMERALD CITY BIG THURSDAY GOLF RAISES FUND FOR PROJECTS

The Rotary Club of Greenwood and the Emerald City Rotary Club jointly host the "Big Thursday" Golf Tournament to raise funds for Rotary International and local community programs. Pictured are Club Presidents Angelle LaBorde (Greenwood) and Jerry Rentz (Emerald City). Each golfer received a beach towel for their participation.



RISE AGAINST HUNGER

Greenwood Rotarian Doug Kauffmann announced that the Greenwood Rotary, in partnership with the Emerald City Club, is set to pack over 30,000 meals on Jan. 26 for Rise Against Hunger.

A District Grant provide the funding for this important service activity. Doug has organized the effort for several years and was honored as a Major Donor Level 4 at the recent Foundation Banquet.







DG PRESENTS 50-YEAR PIN AND ALUMNI AWARD TO TWO IN GREENWOOD

District Governor Carol Burdette made a special visit to the Greenwood Club to present a 50-year member pin to Jack Parham and recognized, Danilo Rodrigues Deoliverveira. with a "Successful Rotary Alumni Award." He is a former exchange student from Brazil who was in town visiting the Greenwood Rotary Club and other Rotarians. Pictured are President Angelle LaBorde. DG Carol. Jack and and Danilo.





LEADERSHIP PINS

DG Carol Burdette provided Governor's Leadership Society pins to two members of the Greenwood Rotary Club, past president Richard Whiting, left, and club president Angelle LaBorde, riaht.

GREENWOOD'S BE THE INSPIRATION RECOGNITION

For her work on behalf of the greater Greenwood community and the Greenwood Rotary Club, Mamie Nicholson of The Self Family Foundation, right, was honored as a recipient of the Rotary Club of Greenwood's "Be the Inspiration" award. To follow the 2018-19 RI theme of 'Be the Inspiration,' the Greenwood Club is recognizing a person of Inspiration in its community at every meeting this year. Pictured with Mamie is Club Inspiration Chair Teresa Goodman.



PINTS FOR POLIO CREATES AWARENESS

"Pints for Polio" was a new event hosted by the Rotary Club of Greenwood on World Polio Day at Flynn's on Maxwell Uptown Wine & Beer. A Greenwood favorite, singer Jake Bartley, played tunes for participants as they enjoyed libations & refreshments. Pictured is Jake, Event Chair John Davidson, Club President Angelle LaBorde, ADG Lori Kent, hosts Debbie & Dan Flynn, and PDG and District Foundation Chair Lorraine Angelino.



GOLDEN CORNER WELCOMES NEW MEMBER STEVE MOORE

Steve Moore, right, director of Adult Education for the School District of Oconee County, recently became the newest member of the Golden Corner Rotary Club of Seneca. Moore is welcomed by club president Steve Rushton.

EXCHANGE STUDENT SENDS GIFT

The Golden Corner Rotary
Club recently received special
gifts from Louis Liu, a former
exchange student to D7750
from Taiwan. Liu's gifts,
presented by Rotarian Jack
Newby, right, a coordinator
with the exchange program,
included specialty cookies
and crackers from Taiwan.
Also pictured is Golden
Corner Rotary Club president
Steve Rushton.







Daja Dial, marketing and communications director for the Oconee Economic Alliance, updated the Golden Corner Rotary Club on the county's economic and cultural growth including a new promotional video that has been aired on cable television. Pictured, from left, are Golden Corner Rotarian Sandy Pierce, Morgan Holcomb with the alliance, Golden Corner Rotary Club president Steve Rushton and Daja Dial.

A SECOND PHF FOR JON

Jon Adams, right, received his second Paul Harris Fellow pin from Golden Corner Rotary Club president Steve Rushton.





GOLDEN CORNER HEARS ABOUT NEW \$500,000 COMMUNITY GRANT

The Golden Corner Rotary Club received an update about Littlejohn Community Center's numerous outreach programs and a \$500,000 community development block grant. The grant will support educational opportunities at the center including after school programs. Pictured from left, are Rotarian Gene Williams, Adraine Garner, executive director for Littlejohn Community Center, and Golden Corner Rotary Club president Steve Rushton.



A new year for Fellowships and Action Groups

BY PDG BARBARA SHAYEB-HELOU

7750 Chair, Fellowships and Action Groups

The Rotary Global History Fellowship (RGHF) reports that in 1923 Rotarian Russell Greener said the following:

One day last week the cleaner of battles of long ago echoed across my desk in the form of a letter from an old Rotarian friend.

"What has happened to politics in Rotary?" he asked. "You and I are partners in crime in opposing the ancient hokum of "let the office seek the man.' We know that the office never seeks the man, unless a lot of people get together to elect. In 23 years of Rotary I have only missed 4 Conventions—enough intrigue to fill a thick book."

For more poignant quotes from Rotarians, please google RGHF.

The International Fellowship of Canoeing Rotarians is open to anyone interested in canoeing, kayaking, out-rigger or self-propelling craft, If that includes you, please e-mail: canoe@mts.net.

The Fellowship of Law Enforcement Professionals, which includes Honorary Rotarians or POLEPFOR was established in 1994. It provides great networking opportunities for law enforcement professionals and consultants. For more details please contact polepfr@bigpond.com or direct to it's founder Geoffrey@polepfr.org.

The International Federation of Rail-roading Rotarians (IFRR) is composed of Rotarians with an interest in railroading in any format, size or related interests. This may consist of steam, diesel, electric, model railroads, rail photography, rail travel, collectibles, private rail cars, trolley and whatever else exists for membership.



ROTARY IS EVERYWHERE: IN SPAIN...

Lenna Young and PDG Lance Young, members of the E-Club of the Carolinas, docked in Cartagena, Spain while on a cruise in December. This Rotary sign welcomed them. Fantastic way to spread Rotary in a beautiful city! That's Lenna in the photo.



...AND IN GALAPAGOS

Our Interact students will form the basis of our Rotary clubs in the not-too-distant future and having a world view will be important for them. This year, William Owens, a Spartanburg Day School Interact member. was in Galapagos over the holidays expanding his vision of life beyond South Carolina—and he found Rotary at work there.

MEMBERSHIP DEVELOPMENT: NOVEMBER FIGURES

30 New Members 24 Terminated Members (1 deceased) + 6 Net



CART Giving toward \$100,000 challenge April 1, 2018-December 27, 2018

| | Members | Per | | • | Members | Per | |
|----------------------|-------------|----------|--------|----------------------|------------|----------|--------|
| Club | Gifts | 7/1/18 | Capita | Club | Gifts | 7/1/18 | Capita |
| Ciub | <u> </u> | 77 17 10 | Сарпа | CIGO | <u> </u> | 77 17 10 | Сарпа |
| Abbeville | \$571.00 | 45 | 12.69 | Lake Wylie | \$1,650.00 | 23 | 71.74 |
| Aiken | \$6,087.42 | 180 | 33.82 | Lancaster | \$2,173.78 | 64 | 33.97 |
| Aiken Sunrise | \$2,237.01 | 39 | 57.36 | Lancaster Breakfast | \$600.00 | 56 | 10.71 |
| Anderson | \$2,920.13 | 74 | 39.46 | Laurens | \$2,000.00 | 49 | 40.82 |
| Batesburg-Leesville | \$10.98 | 17 | 0.65 | Mauldin | \$177.00 | 30 | 5.90 |
| Blacksburg | \$100.00 | 15 | 6.67 | Newberry | \$980.93 | 77 | 12.74 |
| Chester | \$346.27 | 53 | 6.53 | North Augusta | \$1,121.04 | 21 | 53.38 |
| Clemson | \$4,300.12 | 94 | 45.75 | North Greenville | \$1,183.78 | 37 | 31.99 |
| Clemson-Calhoun | \$2,617.32 | 28 | 93.48 | North Spartanburg | \$0.00 | 36 | 0.00 |
| Clinton | \$445.26 | 26 | 17.13 | Pickens | \$1,000.00 | 43 | 23.26 |
| Clover | \$680.95 | 17 | 40.06 | Pleasantburg | \$1,343.34 | 47 | 28.58 |
| E Club | \$3,355.38 | 27 | 124.27 | Rock Hill | \$711.29 | 86 | 8.27 |
| Easley | \$250.00 | 51 | 4.90 | Seneca | \$0.00 | 46 | 0.00 |
| Emerald City | \$14,427.14 | 65 | 221.96 | Seneca Golden Corner | \$39.52 | 23 | 1.72 |
| Fair Play | \$1,242.00 | 17 | 73.06 | Simpsonville | \$1,414.00 | 48 | 29.46 |
| Fort Mill | \$6,300.05 | 82 | 76.83 | Spartan West | \$0.00 | 32 | 0.00 |
| Fountain Inn | \$149.28 | 27 | 5.53 | Spartanburg | \$2,500.00 | 199 | 12.56 |
| Gaffney | \$181.07 | 72 | 2.51 | Special Events | \$545.28 | | |
| Golden Strip Sunrise | \$274.20 | 15 | 18.28 | The Foothills | \$312.20 | 19 | 16.43 |
| Greater Anderson | \$1,764.94 | 75 | 23.53 | Twin City | \$2,561.03 | 21 | 121.95 |
| Greater Greer | \$560.21 | 15 | 37.35 | Union | \$1,047.93 | 46 | 22.78 |
| Greenville | \$3,894.76 | 266 | 14.64 | Walhalla | \$743.07 | 34 | 21.86 |
| Greenville Breakfast | \$114.16 | 14 | 8.15 | Westminster | \$1,480.45 | 35 | 42.30 |
| Greenville Evening | \$2,633.53 | 36 | 73.15 | Winnsboro | \$26.34 | 26 | 1.01 |
| Greenville-East | \$1,166.90 | 18 | 64.83 | Woodruff | \$0.00 | 11 | 0.00 |
| Greenwood | \$575.26 | 113 | 5.09 | York | \$1,397.45 | 36 | 38.82 |
| Indian Land | \$0.00 | 24 | 0.00 | Aiken High Interact | \$1,300.00 | | |
| Inman | \$228.86 | 22 | 10.40 | \$ | 83,742.63 | | |



A Project of the Rotary Clubs of North America www.cartfund.org

Mail gifts to CART

District 7750 CART Fund, c/o Steve Black P.O. Box 1564, Aiken, SC 29802

7750's \$100,000 CHALLENGE

For CART information and/or presentations

DG Carol is challenging us to raise \$100,000 for CART. If your club needs more information about what CART is or some tips on how you can increase your giving, or how to have a fundraiser just for CART, contact District 7750 CART Chair, Steve Black at 803-649-7552 or steveblack724@gmail.com.

Rotary Leadership Institute

LOOKING FOR NEW OR EXISTING FACULTY MEMBERS

BY PDG LORRAINE ANGELINO

We are looking for faculty members from District 7750. If you are an existing Faculty member and need to be recertified (must attend one faculty meeting every two years) or if you want to become a new Faculty member, we invite you to attend the Annual Winter Meeting in Kannnapolis, NC on January 11-12. This is the closest Faculty training has ever been for our District.

Go to www.rli33.org to register. If you have any questions please contact Lorraine Angelino, dg2013@rotary7750.org, 864-554-0598, or Bert Strange, bertstrange@yahoo.com.

INCOMING LEADERS, TRAIN NOW

Are you a President, President-Elect, or President-Nominee? The number one thing you can do to prepare for your year as President is to attend RLI as soon as possible. RLI will give you ideas on what you might want to do during your year as President. You will also learn more about Rotary, The Foundation, Membership, Leadership, Public Image, and Beyond the Club. I think the best part is networking with others Rotarians and exchanging ideas.

NEW TO ROTARY? LEARN MORE ABOUT US

Are you new to Rotary? This program is a perfect way to get oriented with Rotary and network with other Rotarians.

OTHER IDEAS

Graduates of Rotary Leadership Institute can let others in your club know about RLI and select at least two members from your club to send through all 3 sessions of RLI during 2019.

Rotaract members are invited to attend RLI. We have had several Rotaract members attend in the past.

Upcoming RLI Classes

North Carolina and South Carolina Schedule

To register go to www.rli33.org

| Saturday, January 12 | Kannapolis, NC | I, II, and III |
|-----------------------|------------------|----------------|
| Friday, January 25 | King, NC | I, II, and III |
| Saturday, January 26 | Clayton, NC | I, II, and III |
| Saturday, February 16 | Charleston, SC | I, II, and III |
| Saturday, March 2 | Anderson, SC | I, II, and III |
| Saturday, March 2 | Jacksonville, NC | I, II, and III |
| Saturday, March 9 | Sparta, NC | I only |
| Saturday, March 9 | Hilton Head, SC | I, II, and III |
| Friday, April 5 | Thomasville, NC | I, II, and III |
| Saturday, April 6 | Mooresville, NC | I, II, and III |
| Saturday, April 13 | Asheville, N | I, II, and III |
| Saturday, April 27 | Columbia, SC | I, II, and III |

****Special Note Four for the price of three. - If your club sends four members to the same location then \$95 will be reimbursed to the club after the session has been completed.****

REGISTER FOR CLASSES ANYWHERE

You may register for any classes offered by Mid-Atlantic RLI or any other RLI division. Some members from the District have attended RLI in Augusta, GA in the Sunshine division www.rlitraining. org. If you attend RLI in the Sunshine division please let 7750 RLI Chair Bert Strange (bertstrange@yahoo.com) or PDG Lorraine Angelino (dg2013@rotary7750.org) know so we can get your class recorded.

You can only register for one class at a time and take only one class per day. If you want to register for all three classes at the same time you will need to get with PP Bert Strange (bertstrange@yahoo.com).

Consider carpooling with other members in your club or a neighboring club. Carpooling is fun and you get to network and get to know each other. Several great projects were developed during the ride back from RLI.

Ask your club Treasurer if your club will cover the cost for you to attend RLI. The cost is \$95 per class. Come to RLI and have some fun!



Lorraine is qualified to give blood for babies and has committed to give platelets once a week for babies at Duke University Hospital.

Our Foundation chair gives the gift of life so that babies in need can live

BY PDG LORRAINE ANGELINO

Rotary Club of Emerald City

Donating platelets has become a part of my life. I try to donate at least once every couple of weeks. In November, I hit my $100^{\rm th}$ donation.

About the same time something happened that changed how I feel about making donations. I got a call from the Blood Connection asking if I could make a special donation for a baby. I was not able to at first because my hemoglobin level was not high enough but they asked me to keep trying. A couple of weeks later I was successful and my platelets were sent to Duke University and used for a baby. I am now a baby donor. When I give platelets they are sent directly to Duke University for babies. Not everyone can be a donor for babies, but I was told I qualified.

For Christmas this year I decided to give platelets once a week to give babies that are low birth weight or not fully developed a chance to live. I think the best gift you can give anyone is The Gift of Life. Consider in the New Year, if you are able, making a contribution to your local Blood Connection and give The Gift of Life.

Former Peace Fellow to be guest of Greater Anderson for Peace Sings!

Free but reservations required

The Rotary Club of Greater Anderson invites you to join them for Peace Sings! with David LaMotte on Thursday, Feb. 21, at 7:30 p.m. at the Anderson Arts Center.

LaMotte is an award-winning songwriter, speaker and writer. He has performed all over the world and released 12 full-length CDs, but his 18-year long music career was suspended at its peak in 2008 when he was chosen as a Rotary Peace Fellow to study International Relations, Peace and Conflict Resolution.

Since then, he has continued to develop his music, engage audiences as an inspiring speaker and keynotes peace conferences. He has facilitated conversations about race, privilege, and positive change, and founded a non-profit organization that supports literacy, critical thought, and artistic expression

He will be a guest of the Rotary Club of Greater Anderson to offer an inspiring evening exploring the avenues of peace through his music and offering insight into his experience as a Rotary Peace Fellow.

The event is free to the public, but reservations are required. To RSVP, visit Eventbrite.com and search Peace Sings.

The Anderson Arts Center is located at 110 Federal Street in Anderson.



David LaMotte



2018-19 District 7750 Rotary Foundation Giving

THROUGH 12/23/2018 28.2% OF YEAR COMPLETED

| Annual Fund Coal | ¢ //25/2 |
|-----------------------------|---------------------------------|
| Annual Fund Goal | \$ 462,542 (52 of 52 – 100%) |
| Annual Fund Total | \$ 209,533 |
| Allitual I uliu Total | (45.3% goal) |
| Annual Fund Dor Conita | _ |
| Annual Fund Per Capita | • |
| Fadermant Frad | (2654) \$ 1.000 |
| Endowment Fund | . , |
| PolioPlus Goal | \$ 140,424 |
| | (52 of 52 – 100%) |
| PolioPlus | \$ 33,692 |
| | (24.0% goal) |
| Total Giving | \$ 244,225 |
| \$0 AF Clubs | 5 |
| | (47 of 52 – 90.4%) |
| \$0 Polio Clubs | 20 |
| | (32 of 52 - 61.5%) |
| DDF Transfer – Polio | \$ 42,000 |
| Major Gifts | 3 |
| Major Donors | 12 |
| Paul Harris Fellows | 164 |
| Bequest Society | 5 |
| Benefactors | 19 |
| EREY | 1235 |
| (265 | 4 members – 46.5%) |
| Sustaining Members | 391 |
| ŭ | (2654 – 14.7%) |
| Paul Harris Society Eligibl | le 41 |
| | 4 members – 36.0%) |
| Paul Harris Society Memb | ers 114 |
| Rotary Direct | 57 |
| , | |

ALL-TIME FOR DISTRICT

| Paul Harris Fellows | 5137 |
|---------------------|------|
| Benefactors | 804 |
| Bequest Society | 96 |
| Major Donors | 84 |



After Hamburg

7750 and Sister Cities have a special deal on Baltic cruise

District 7750 in partnership with Sister Cities is sponsoring a Baltic cruise June 7-16, 2019 immediately following the Rotary Interantional Convention in Hamburg, Germany. Prices start at \$2258.

DG Carol Burdette, who has been active in the Sister Cities program, will lead the trip.

ITINERARY

| June 7 | Depart Copenhagen |
|---------|------------------------------|
| June 8 | Berlin (Warnemunde), Germany |
| June 9 | At Sea |
| June 10 | Tallinn, Estonia |
| June 11 | St. Petersburg, Russia, |
| June 12 | St. Petersburg, Russia |
| June 13 | Helsinki, Finland |
| June 14 | Stockholm, Sweden |
| June 15 | At Sea |
| June 16 | Copenhagen, Denmark |
| | |

Click for a PDF file with more details. Click for the registration form.

Membership Champions (30 new members and their sponsors in November)

| New Member | Club | Sponsor | Classification |
|----------------------------------|----------------------|----------------------------|-------------------------|
| Bailey, Gary (GARY) | Laurens | George Love | Accounting |
| Batchler, Carolyn T (CAROLYN) | Blacksburg | George A. Kirby Sr. | Programmer/Analyst |
| Bedenbaugh, Stuart T. (STUART) | Aiken | Rick Osbon | City Government |
| Boykin, George (GEORGE BOYKIN) | Fort Mill | James Warren | Realtor |
| Brett, Nicholas Andrew (NICK) | Mauldin | Timothy Andrew Brett | News Publications |
| Bullman, Judy Wilson (JUDY) | Union | Glen Ivey | |
| Caldwell, Christopher E. (CHRIS) | Aiken | Teresa H. Haas | |
| CARRIGAN, SHANNON R (SHANNON) | York | | |
| Coates, William (WILLIAM) | Pleasantburg | H. Bruce Baker | Development Specialist |
| Cody, Christina M (CHRISTINA) | Gaffney | Christopher Steed | |
| Corbett, William Cyrus (CYRUS) | Chester | William L. Marion | Attorney |
| Cotton, Marty R (MARTY) | Clover | | |
| Czerow, Nicholas (NICK) | Greenville Breakfast | Tom Kedrowski | |
| Dover, Hanna N. (HANNA) | Greenwood | Angelle R. LaBorde | |
| Ghzala, Fatima (FATIMA) | Greenville | Jane B. Dyer/Ron Demonet | |
| Gramling, Kimberly D (KIM) | Seneca Golden Corner | | |
| Gregory, Andrea (ANDREA) | Aiken | | Marketing |
| Hall, M. Brian III (BRIAN) | Clover | | Funeral Director |
| Little, Craig (CRAIG) | Laurens | Jim Yarbrough | Agriculture / Poultry |
| Moore, David L (DAVID) | Spartan West | Allison Weir Owens | |
| Moore, Steve M. R. (STEVE) | Seneca Golden Corner | Gene Edward Williams | |
| Nash, Charles H. (CHUCK) | Greenwood | | |
| Newman, Melissa G (MELISSA) | Lancaster Breakfast | Susan Hunter Wallace | |
| Scroggs, Gales (GALES SCROGGS) | Fort Mill | Michele Branning | EDUCATION |
| Scurti, Monika (MONIKA SCURTI) | Spartan West | Natalie Kramer | |
| Smith, A. T. (A.T.) | Greenville | Randy Leo Bell/Rance Bryan | |
| Turner, Amy H (AMY TURNER) | Gaffney | Christopher Steed | |
| Wiley, Karen (KAREN) | Emerald City | Jerry L Rentz | Allstate Darragh Agency |
| Wilson, Angela (ANGELA) | Greater Anderson | David M Moore | Non profit |
| Woodell, Melinda (MELINDA) | Aiken | Fred E. Humes | Medical Services-Lab |

Foundation and Membership pages ahead: Check the trends

Following this page are several pages of information on Foundation giving and membership trends. These figures come from Rotary International and are the official figures.

| | | District 7750 Men | nbership Report | | |
|------|-------------------------------|-------------------|-----------------|-----------------|------------|
| | | | | | |
| | | | | | |
| | | Membership Ste | eady | | |
| | | Membership Do | wn | | |
| | | | | | |
| | | Starting | Current | Net Gain | Avg. |
| Rank | Club | Membership | Membership | YTD | Attendance |
| 1 | Easley | 51 | 60 | 9 | 75.30 |
| 2 | Abbeville | 45 | 53 | 8 | 73.00 |
| 3 | Laurens | 49 | 56 | 7 | 81.90 |
| 4 | Clover | 17 | 23 | 6 | 69.70 |
| 5 | Gaffney | 72 | 78 | 6 | 82.70 |
| 6 | Clemson-Calhoun | 28 | 33 | 5 | 94.00 |
| 7 | Greenwood | 113 | 118 | 5 | 61.80 |
| 8 | Emerald City | 65 | 69 | 4 | 74.70 |
| 9 | Aiken | 180 | 183 | 3 | 74.30 |
| 10 | Fort Mill | 82 | 85 | 3 | 41.20 |
| 11 | Greater Anderson | 75 | 78 | 3 | 55.90 |
| 12 | Lake Wylie | 23 | 26 | 3 | 81.60 |
| | Reedy River | 36 | 39 | 3 | 56.50 |
| 14 | Chester | 53 | 55 | 2 | 62.30 |
| 15 | Clemson | 94 | 96 | 2 | 60.50 |
| 16 | Clinton | 26 | 28 | 2 | 54.90 |
| 17 | Lancaster | 64 | 66 | 2 | 64.46 |
| 18 | North Augusta | 21 | 23 | 2 | 47.80 |
| | Anderson | 74 | 75 | 1 | 50.70 |
| 20 | Blacksburg | 15 | 16 | 1 | 76.93 |
| | Greenville Breakfast | 14 | 15 | 1 | 66.70 |
| 22 | Pickens | 43 | 44 | 1 | 72.30 |
| 23 | Pleasantburg | 47 | 48 | 1 | 46.60 |
| | Seneca Golden Corner | 23 | 24 | 1 | 96.00 |
| 25 | Union | 46 | 47 | 1 | 50.70 |
| 26 | York | 36 | 37 | 1 | 63.00 |
| | Aiken Sunrise | 39 | 39 | 0 | 62.20 |
| 28 | Batesburg-Leesville | 17 | 17 | 0 | 66.18 |
| | E-Club of The Carolinas | 27 | 27 | 0 | 91.07 |
| 30 | Fountain Inn | 27 | 27 | 0 | 80.70 |
| | Greater Greer | 15 | 15 | 0 | 53.00 |
| | Greenville-East | 18 | 18 | 0 | 0.00 |
| | Indian Land | 24 | 24 | 0 | 50.70 |
| | Inman | 22 | 22 | 0 | 75.00 |
| | North Greenville | 37 | 37 | 0 | 64.80 |
| | Seneca | 46 | 46 | 0 | 81.00 |
| | Walhalla | 34 | 34 | 0 | 65.10 |
| | Winnsboro | 25 | 25 | 0 | 100.00 |
| | Lancaster Breakfast | 56 | 55 | -1 | 56.20 |
| | Newberry | 77 | 76 | -1 | 79.70 |
| | North Spartanburg | 36 | 35 | -1 | 74.10 |
| - | Spartan West | 32 | 31 | -1 | 57.89 |
| | Woodruff | 11 | 10 | -1 | 0.00 |
| | Golden Strip Sunrise | 15 | 13 | -2 | 67.00 |
| | Mauldin | 30 | 28 | -2 | 56.80 |
| | Twin City of Batesburg-Leesvi | | 19 | -2 | 74.60 |
| | The Foothills | 19 | 16 | -3 | 0.00 |
| | Rock Hill | 86 | 82 | -4 | 61.90 |
| | Spartanburg | 199 | 195 | -4 | 37.40 |
| | Westminster | 35 | 30 | -5 | 66.66 |
| | Simpsonville | 48 | 41 | -7 | 57.90 |
| | Greenville | 266 | 240 | -26 | 46.40 |
| | Totals | 2654 | 2677 | 23 | |
| L | | | | | |



Rotary District 7750 Membership Gain & Rotary Foundation Monthly Progress Report December 23, 2018

| A r e a | Club | 7/1/2019 Member Goal | Current Members 12-23-18 | Member Gain 12-23-18 | AF Actual 2017-18 | AF Goal 2018-19 | AF Goal Shortfall vs. LY | % of AF Goal Achieved 2018-19 | AF Per Capita 2018-19 | AF Month | AF YTD 2018-19 | Polio Actual 2017-18 | Polio YTD 2018-19 | Polio Per Capita 2018-19 | Polio Goal 2018-19 | Polio % of Goal |
|------------------|-----------------------|----------------------------|--------------------------------|----------------------------|-------------------------|--------------------|--------------------------------|--|--------------------------------|-------------|----------------------|----------------------------|-------------------------|--------------------------------|-----------------------|--------------------|
| 1 | Anderson | 83 | 75 | 1 | 11,098 | \$11,250 | | 28.2% | \$43 | \$0 | \$3,175 | \$5,101 | \$1,235 | \$17 | \$3,750 | 32.9% |
| 1 | Clemson | 110 | 96 | 2 | 13,144 | \$14,400 | | 64.9% | \$99 | \$222 | \$9,350 | \$2,031 | \$60 | \$1 | \$1,920 | 3.1% |
| 1 | Clemson-Calhoun | 34 | 33 | 5 | 2,760 | \$4,433 | | 75.6% | \$120 | \$175 | \$3,351 | \$2,025 | \$377 | \$13 | \$1,550 | 24.3% |
| 1 | Greater Anderson | 80 | 78 | 3 | 17,190 | \$15,000 | \$2,190 | 36.5% | \$73 | \$170 | \$5,470 | \$3,824 | \$1,495 | \$20 | \$3,750 | 39.9% |
| | | | | | | | | | | | 224.246 | | | | | |
| | A-1 AG Cathy Golson | 307 | 282 | 11 | 44,192 | \$45,083 | | 47.3% | \$79 | \$567 | \$21,346 | \$12,980 | \$3,167 | \$12 | \$10,970 | 28.9% |
| 2 | Seneca | 55 | 46 | 0 | 8,010 | \$8,579 | | 40.1% | \$75 | \$269 | \$3,441 | \$1,170 | \$510 | \$11 | \$2,450 | 20.8% |
| 2 | Seneca Golden Corner | 26 | 24 | 1 | 3,360 | \$2,310 | \$1,050 | 23.4% | \$23 | \$0 | \$540 | \$800 | \$250 | \$11 | \$2,200 | 11.4% |
| 2 | Walhalla | 36 | 34 | 0 | 1,000 | \$3,712 | | 0.0% | \$0 | \$0 | \$0 | \$3,450 | \$8 | \$0 | \$800 | 1.0% |
| 2 | Westminster | 38 | 30 | -5 | 4,890 | \$6,000 | | 49.8% | \$85 | \$85 | \$2,990 | \$2,064 | \$0 | \$0 | \$2,100 | 0.0% |
| | A-2 AG Frank Cox | 155 | 134 | -4 | 17,260 | \$20,601 | | 33.8% | \$51 | \$354 | \$6,971 | \$7,484 | \$768 | \$6 | \$7,550 | 10.2% |
| 3 | Greenville | 286 | 240 | -26 | 46,108 | \$52,000 | | 49.4% | \$97 | \$2,488 | \$25,674 | \$11,580 | \$2,900 | \$11 | \$7,800 | 37.2% |
| 3 | Greenville Breakfast | 18 | 15 | 1 | 2,145 | \$4,662 | | 12.0% | \$40 | \$10 | \$560 | \$1,300 | \$25 | \$2 | \$2,160 | 1.2% |
| 3 | Greenville East | 26 | 18 | 0 | 2,656 | \$1,600 | \$1,056 | 29.3% | \$26 | \$0 | \$469 | \$450 | \$100 | \$6 | \$832 | 12.0% |
| 3 | North Greenville | 47 | 37 | 0 | 4,605 | \$7,350 | | 47.9% | \$95 | \$1,635 | \$3,524 | \$1,300 | \$0 | \$0 | \$2,100 | 0.0% |
| 3 | Pleasantburg | 52 | 48 | 1 | 11,717 | \$9,212 | \$2,505 | 34.4% | \$67 | \$1,119 | \$3,168 | \$6,922 | \$0 | \$0 | \$6,251 | 0.0% |
| | A-3 AG Mike Taylor | 429 | 358 | -24 | 67,231 | \$74,824 | | 44.6% | \$87 | \$5,252 | \$33,395 | \$21,552 | \$3,025 | \$8 | \$19,143 | 15.8% |
| 4 | Inman | 25 | 22 | 0 | 2,850 | \$2,200 | \$650 | 45.5% | \$45 | \$1,000 | \$1,000 | \$345 | \$0 | \$0 | \$550 | 0.0% |
| 4 | North Spartanburg | 41 | 35 | -1 | 8,108 | \$5,600 | \$2,508 | 79.3% | \$123 | \$113 | \$4,440 | \$1,863 | \$115 | \$3 | | 5.8% |
| 4 | Spartan West | 35 | 31 | -1 | 2,845 | \$5,952 | | 12.1% | \$23 | \$100 | \$720 | \$525 | \$0 | \$0 | \$1,664 | 0.0% |
| 4 | Spartanburg | 220 | 195 | -4 | 9,120 | \$12,220 | | 9.1% | \$6 | \$60 | \$1,110 | \$10,850 | \$100 | \$1 | \$9,400 | 1.1% |
| | A-4 AG Marc White | 321 | 283 | -6 | 22,923 | \$25,972 | | 28.0% | \$25 | \$1,273 | \$7,270 | \$13,582 | \$215 | \$1 | \$13,614 | 1.6% |
| 5 | Blacksburg | 17 | 16 | 1 | 666 | \$975 | | 79.5% | \$52 | \$775 | \$775 | \$450 | \$880 | \$59 | \$481 | 183.0% |
| 5 | Clover | 20 | 23 | 6 | 1,769 | \$2,850 | | 48.2% | \$81 | \$0 | \$1,375 | \$2,819 | \$2,475 | \$146 | \$950 | 260.5% |
| 5 | Gaffney | 82 | 78 | 6 | 7,874 | \$9,000 | | 22.4% | \$28 | \$84 | \$2,017 | \$1,468 | \$525 | \$7 | \$1,875 | 28.0% |
| 5 | York | 41 | 37 | 1 | 8,340 | \$9,879 | | 20.4% | \$56 | \$250 | \$2,020 | \$1,818 | \$500 | \$14 | \$2,035 | 24.6% |
| | A-5 AG Babette Sabia | 160 | 154 | 14 | 18,649 | \$22,704 | | 27.3% | \$44 | \$1,109 | \$6,187 | \$6,555 | \$4,380 | \$31 | \$5,341 | 82.0% |
| 6 | Fort Mill | 90 | 85 | 3 | 30,573 | \$30,156 | \$417 | 32.6% | \$120 | \$1,100 | \$9,826 | \$2,290 | \$0 | \$0 | \$2,000 | 0.0% |
| 6 | Indian Land | 36 | 24 | 0 | 3,261 | \$5,040 | | 32.3% | \$68 | \$105 | \$1,630 | \$150 | \$0 | \$0 | \$1,290 | 0.0% |
| 6 | Lake Wylie | 30 | 26 | 3 | 3,620 | \$3,744 | | 46.1% | \$75 | \$1,026 | \$1,726 | \$1,201 | \$49 | \$2 | \$1,224 | 4.0% |
| 6 | Rock Hill | 100 | 82 | -4 | 10,107 | \$9,300 | \$807 | 1.1% | \$1 | \$0 | \$100 | \$1,650 | \$0 | \$0 | \$3,000 | 0.0% |
| | A-6 AG Lindsay Walker | 256 | 217 | 2 | 47,561 | \$48,240 | | 27.5% | \$62 | \$2,231 | \$13,282 | \$5,291 | \$49 | \$0 | \$7,514 | 0.7% |

| A r a e | Club | 7/1/2019 Member Goal | Current Members 12-23-18 | Member Gain 12-23-18 | AF Actual 2017-18 | AF Goal 2018-19 | AF Goal Shortfall vs. LY | % of AF Goal Achieved 2018-19 | AF Per Capita 2018-19 | AF Month | AF YTD 2018-19 | Polio Actual 2017-18 | Polio YTD 2018-19 | Polio Per Capita 2018-19 | Polio Goal 2018-19 | Polio % of Goal |
|---------------|-------------------------|----------------------------|--------------------------------|----------------------------|-------------------------|--------------------|--------------------------------|--|--------------------------------|-------------|----------------------|----------------------------|-------------------------|--------------------------------|-----------------------|--------------------|
| 7 | Chester | 58 | 55 | 2 | 4,465 | \$5,460 | | 1.8% | \$2 | \$0 | \$100 | \$4,220 | \$2,700 | \$51 | \$4,160 | 64.9% |
| 7 | Lancaster | 68 | 66 | 2 | 5,006 | \$3,264 | \$1,742 | 26.6% | \$14 | \$0 | \$867 | \$900 | \$2,700 | \$42 | \$1,280 | 210.9% |
| 7 | Lancaster Breakfast | 57 | 55 | -1 | 5,563 | \$5,575 | | 9.0% | \$9 | \$0 | \$500 | \$525 | \$800 | \$14 | \$600 | 133.3% |
| 7 | Winnsboro | 30 | 25 | 0 | 2,350 | \$2,600 | | 40.4% | \$42 | \$50 | \$1,050 | \$865 | \$0 | \$0 | \$1,179 | 0.0% |
| | A-7 AG Joyce Morin | 213 | 201 | 3 | 17,384 | \$16,899 | \$485 | 14.9% | \$13 | \$50 | \$2,517 | \$6,510 | \$6,200 | \$31 | \$7,219 | 85.9% |
| 8 | Aiken | 190 | 183 | 3 | 25,283 | \$36,075 | | 15.5% | \$31 | \$335 | \$5,579 | \$5,498 | \$0 | \$0 | \$7,955 | 0.0% |
| 8 | Aiken Sunrise | 44 | 39 | 0 | 4,025 | \$8,000 | | 35.7% | \$73 | \$200 | \$2,855 | \$2,810 | \$346 | \$9 | | 13.3% |
| 8 | Batesburg-Leesville | 21 | 17 | 0 | 975 | \$2,934 | | 0.0% | \$0 | \$0 | \$0 | \$2,011 | \$0 | \$0 | | 0.0% |
| 8 | North Augusta | 24 | 23 | 2 | 2,415 | \$3,600 | | 29.9% | \$51 | \$100 | \$1,075 | \$250 | \$0 | \$0 | | 0.0% |
| | Twin City of Batesburg- | | | | , - | 22,7222 | | | | | - 7, | | | - | ,,,,, | |
| 8 | Leesville | 23 | 19 | -2 | 3,341 | \$4,200 | | 37.8% | \$76 | \$1,088 | \$1,588 | \$1,510 | \$420 | \$20 | \$1,050 | 40.0% |
| | A-8 AG Watson Dorn | 302 | 281 | 3 | 36,039 | \$54,809 | | 20.2% | \$40 | \$1,723 | \$11,097 | \$12,079 | \$766 | \$3 | \$14,009 | 5.5% |
| 9 | Abbeville | 50 | 53 | 8 | 3,025 | \$5,085 | | 0.0% | \$0 | \$0 | \$0 | \$100 | \$0 | \$0 | \$1,215 | 0.0% |
| 9 | EClub of the Carolinas | 35 | 27 | 0 | 8,772 | \$5,000 | \$3,772 | 150.8% | \$279 | \$887 | \$7,541 | \$2,343 | \$1,925 | \$71 | \$3,147 | 61.2% |
| 9 | Emerald City | 72 | 69 | 4 | 25,527 | \$26,000 | 55, | 79.8% | \$319 | \$110 | \$20,745 | \$3,261 | \$3,400 | \$52 | | 104.6% |
| 9 | Greenwood | 120 | 118 | 5 | 15,640 | \$22,310 | | 176.2% | \$348 | \$30 | \$39,305 | \$11,236 | \$2,328 | \$21 | \$3,000 | 77.6% |
| | A-9 AG Lori Kent | 277 | 267 | 17 | 52,964 | \$58,395 | | 115.7% | \$270 | \$1,027 | \$67,591 | \$16,940 | \$7,653 | \$31 | \$10,612 | 72.1% |
| 10 | Clinton | 20 | 20 | 2 | 2.000 | 64,000 | | 20.0% | \$31 | 60 | 6000 | \$150 | \$0 | 60 | 61,000 | 0.0% |
| 10 | ļ- | 28 56 | 28 56 | 7 | 2,800 5,050 | \$4,000 \$8,575 | | 0.0% | \$31 \$0 | \$0 \$0 | \$800 \$0 | \$150 \$2,800 | \$0 \$0 | \$0 \$0 | | 0.0% |
| 10 | Laurens Newberry | 88 | 76 | -1 | 17,800 | \$15,600 | \$2,200 | 130.1% | \$264 | \$200 | \$20,295 | \$4,050 | \$2,200 | \$0 \$29 | | 62.9% |
| 10 | Union | 47 | 47 | 1 | 7,285 | \$6,600 | \$2,200 \$685 | 33.3% | \$204 \$48 | \$1,250 | \$20,295 \$2,200 | \$3,805 | \$1,775 | \$29 \$39 | \$2,200 | 80.7% |
| 10 | A-10 AG Renee Stubbs | 219 | 207 | 9 | 32,935 | \$34,775 | 3003 | 67.0% | \$118 | \$1,250 | \$23,295 | \$10,805 | \$3,975 | \$39 \$20 | - , | 41.6% |
| | | 219 | 207 | 9 | , | \$34,773 | | | | . , | \$25,275 | , , | | | 4.) | |
| 11 | Fountain Inn | 28 | 27 | 0 | 1,500 | \$3,000 | | 95.7% | \$106 | \$20 | \$2,870 | \$25 | \$369 | \$14 | \$600 | 61.5% |
| 11 | Golden Strip Sunrise | 17 | 13 | -2 | 370 | \$2,625 | | 101.0% | \$177 | \$25 | \$2,650 | \$25 | \$2,425 | \$162 | \$450 | 538.9% |
| 11 | Mauldin | 40 | 28 | -2 | 5,244 | \$9,664 | | 2.3% | \$8 | \$0 | \$225 | \$1,352 | \$0 | \$0 | | 0.0% |
| 11 | Simpsonville | 55 | 41 | -7 | 7,914 | \$8,750 | | 36.5% | \$66 | \$85 | \$3,192 | \$1,625 | \$0 | \$0 | | 0.0% |
| 11 | Woodruff | 12 | 10 | -1 | 25 | \$500 | | 0.0% | \$0 | \$0 | \$0 | \$25 | \$0 | \$0 | | 0.0% |
| | A-11 AG Alex Grewe | 152 | 119 | -12 | 15,053 | \$24,539 | | 36.4% | \$68 | \$130 | \$8,937 | \$3,052 | \$2,794 | \$21 | \$8,272 | 33.8% |
| 12 | Easley | 57 | 60 | 9 | 1,250 | \$9,451 | | 5.3% | \$10 | \$0 | \$500 | \$25 | \$250 | \$5 | \$1,120 | 22.3% |
| 12 | Greater Greer | 20 | 15 | 0 | 1,875 | \$1,350 | \$525 | 16.7% | \$15 | \$0 | \$225 | \$855 | \$75 | \$5 | \$750 | 10.0% |
| 12 | Reedy River | 47 | 47 | 3 | 20,880 | \$18,500 | \$2,380 | 26.5% | \$106 | \$420 | \$4,895 | \$5,876 | \$375 | \$8 | | 12.5% |
| 12 | Pickens | 44 | 44 | 1 | 4,575 | \$4,400 | \$175 | 15.9% | \$16 | \$0 | \$700 | \$1,350 | \$0 | \$0 | | 0.0% |
| 12 | The Foothills | 21 | 16 | -3 | 1,550 | \$2,000 | | 66.3% | \$70 | \$0 | \$1,325 | \$25,250 | \$0 | \$0 | \$20,000 | 0.0% |
| | A-12 AG Karen Culley | 189 | 182 | 10 | 30,130 | \$35,701 | | 21.4% | \$44 | \$420 | \$7,645 | \$33,356 | \$700 | \$4 | \$26,630 | 2.6% |
| Distr | ict 7750 | | | | 0 | | | | | \$0 | \$0 | \$0 | \$0 | | | |
| | Totals | 2980 | 2,685 | 23 | 402,321 | \$462,542 | | 45.3% | \$79 | \$15,586 | \$209,533 | \$150,187 | \$33,692 | \$13 | \$140,424 | 24.0% |

Area Summary

| | 7/1/2019 Member Goal | Current Members 12-23-18 | Member Gain 12-23-18 | AF Actual 2017-18 | AF Goal 2018-19 | AF Goal Shortfall vs. LY | % of AF Goal Achieved 2018-19 | AF Per Capita 2018-19 | AF Month | AF YTD 2018-19 | Polio Actual 2017-18 | Polio YTD 2018-19 | Polio Per Capita 2018-19 | Polio Goal 2018-19 | Polio % of Goal |
|-----------------------|----------------------------|--------------------------------|----------------------------|-------------------------|--------------------|--------------------------------|--|--------------------------------|-------------|----------------------|----------------------------|-------------------------|--------------------------------|-----------------------|--------------------|
| A-1 AG Cathy Golson | 307 | 282 | 11 | 44,192 | \$45,083 | | 47.3% | \$79 | \$567 | \$21,346 | \$12,980 | \$3,167 | \$12 | \$10,970 | 28.9% |
| A-2 AG Frank Cox | 155 | 134 | -4 | 17,260 | \$20,601 | | 33.8% | \$51 | \$354 | \$6,971 | \$7,484 | \$768 | \$6 | \$7,550 | 10.2% |
| A-3 AG Mike Taylor | 429 | 358 | -24 | 67,231 | \$74,824 | | 44.6% | \$87 | \$5,252 | \$33,395 | \$21,552 | \$3,025 | \$8 | \$19,143 | 15.8% |
| A-4 AG Marc White | 321 | 283 | -6 | 22,923 | \$25,972 | | 28.0% | \$25 | \$1,273 | \$7,270 | \$13,582 | \$215 | \$1 | \$13,614 | 1.6% |
| A-5 AG Babette Sabia | 160 | 154 | 14 | 18,649 | \$22,704 | | 27.3% | \$44 | \$1,109 | \$6,187 | \$6,555 | \$4,380 | \$31 | \$5,341 | 82.0% |
| A-6 AG Lindsay Walker | 256 | 217 | 2 | 47,561 | \$48,240 | | 27.5% | \$62 | \$2,231 | \$13,282 | \$5,291 | \$49 | \$0 | \$7,514 | 0.7% |
| A-7 AG Joyce Morin | 213 | 201 | 3 | 17,384 | \$16,899 | \$485 | 14.9% | \$13 | \$50 | \$2,517 | \$6,510 | \$6,200 | \$31 | \$7,219 | 85.9% |
| A-8 AG Watson Dorn | 302 | 281 | 3 | 36,039 | \$54,809 | | 20.2% | \$40 | \$1,723 | \$11,097 | \$12,079 | \$766 | \$3 | \$14,009 | 5.5% |
| A-9 AG Lori Kent | 277 | 267 | 17 | 52,964 | \$58,395 | | 115.7% | \$270 | \$1,027 | \$67,591 | \$16,940 | \$7,653 | \$31 | \$10,612 | 72.1% |
| A-10 AG Renee Stubbs | 219 | 207 | 9 | 32,935 | \$34,775 | | 67.0% | \$118 | \$1,450 | \$23,295 | \$10,805 | \$3,975 | \$20 | \$9,550 | 41.6% |
| A-11 AG Alex Grewe | 152 | 119 | -12 | 15,053 | \$24,539 | | 36.4% | \$68 | \$130 | \$8,937 | \$3,052 | \$2,794 | \$21 | \$8,272 | 33.8% |
| A-12 AG Karen Culley | 189 | 182 | 10 | 30,130 | \$35,701 | | 21.4% | \$44 | \$420 | \$7,645 | \$33,356 | \$700 | \$4 | \$26,630 | 2.6% |
| Totals | 2980 | 2685 | 23 | 402,321 | 462,542 | \$485 | 45.3% | \$79 | \$15,586 | \$209,533 | \$150,187 | \$33,692 | \$13 | \$140,424 | 24.0% |

Top Giving Clubs (Annual Fund)

Top Clubs by % of AF Goal Achieved

| | <u> </u> | |
|---|------------------------|------|
| 1 | Greenwood | 176% |
| 2 | EClub of the Carolinas | 151% |
| 3 | Newberry | 130% |
| 4 | Golden Strip Sunrise | 101% |
| 5 | Fountain Inn | 96% |

Top Clubs by AF Per Capita

| 1 | Greenwood | \$347.83 |
|---|------------------------|----------|
| 2 | Emerald City | \$319.15 |
| 3 | EClub of the Carolinas | \$279.30 |
| 4 | Newberry | \$263.57 |
| 5 | Golden Strip Sunrise | \$176.67 |

Top Clubs by Total AF Giving

| 1 Greenwood | \$39,305 |
|----------------|----------|
| 2 Greenville | \$25,674 |
| 3 Emerald City | \$20,745 |
| 4 Newberry | \$20,295 |
| 5 Fort Mill | \$9,826 |

Top Giving Clubs (Polio)

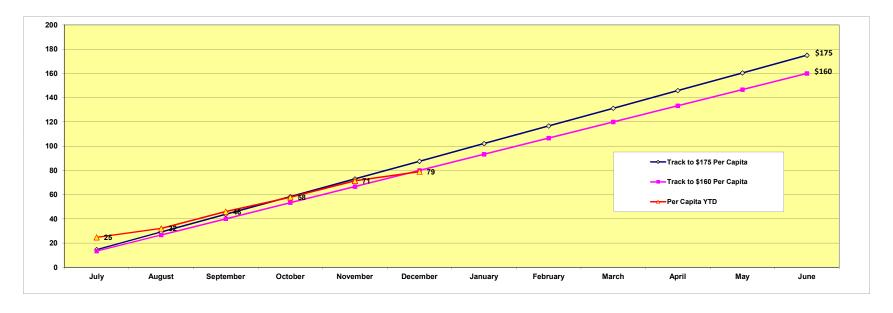
Top Clubs by % of Polio Goal Achieved

| 1 Golden Strip Sunrise | 539% |
|------------------------|------|
| 2 Clover | 261% |
| 3 Lancaster | 211% |
| 4 Blacksburg | 183% |
| 5 Lancaster Breakfast | 133% |

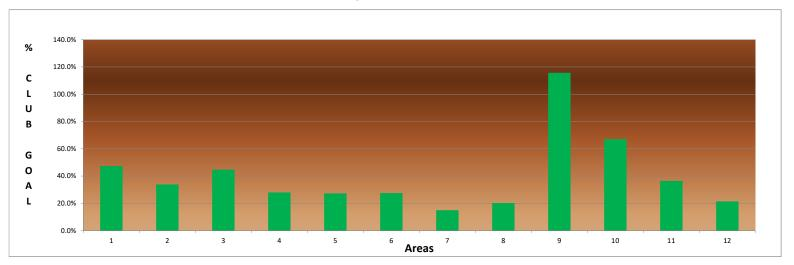
Top Clubs by Total Polio Giving

| 1 Emerald City | \$3,400 |
|----------------|---------|
| 2 Greenville | \$2,900 |
| 3 Chester | \$2,700 |
| 4 Lancaster | \$2,700 |
| 5 Clover | \$2,475 |

- 4 Clubs have achieved 100% of their AF Goal
- 9 Clubs have achieved 75% of their AF Goal
- 6 Clubs have achieved 100% of their Polio Goal
- 5 Clubs are over \$150 AF Per Capita
- 10 Clubs are over \$100 AF Per Capita
- 0 Clubs have given \$5 Total to the AF (Zero Giving)
- 0 Clubs have given \$5 Total to Polio (Zero Giving)
- 1 Areas have achieved 100% of their AF Goal
- 1 Areas have achieved 75% of their AF Goal
- 1 Areas are over \$200 AF Per Capita
- 2 Areas are over \$100 AF Per Capita

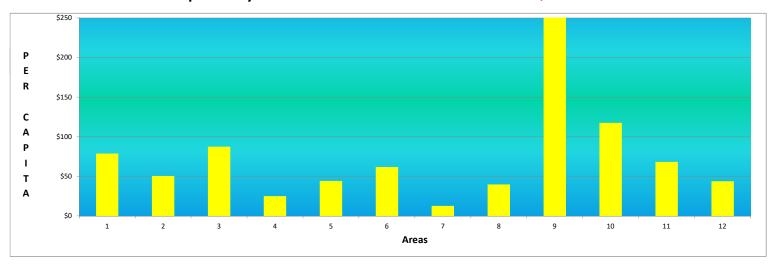


% of Club AF Goal Achieved - By Area



AF Per Capita - By Area





All Clubs Ranked by % of AF Goal Achieved

| 1 Greenwood | 176% |
|-------------------------------------|-------------|
| 2 EClub of the Carolinas | 151% |
| 3 Newberry | 130% |
| 4 Golden Strip Sunrise | 101% |
| 5 Fountain Inn | 96% |
| 6 Emerald City | 80% |
| 7 Blacksburg | 79% |
| 8 North Spartanburg | 79% |
| 9 Clemson-Calhoun | 76 % |
| 10 The Foothills | 66% |
| 11 Clemson | 65% |
| 12 Westminster | 50% |
| 13 Greenville | 49% |
| 14 Clover | 48% |
| 15 North Greenville | 48% |
| 16 Lake Wylie | 46% |
| 17 Inman | 45% |
| 18 Winnsboro | 40% |
| 19 Seneca | 40% |
| 20 Twin City of Batesburg-Leesville | 38% |
| 21 Simpsonville | 36% |
| 22 Greater Anderson | 36% |
| 23 Aiken Sunrise | 36% |
| 24 Pleasantburg | 34% |
| 25 Union | 33% |
| 26 Fort Mill | 33% |
| 27 Indian Land | 32% |
| 28 North Augusta | 30% |
| 29 Greenville East | 29% |
| 30 Anderson | 28% |

All Clubs Ranked by % of Polio Goal Achieved

| 1 | Golden Strip Sunrise | 539% |
|----|----------------------------------|------|
| 2 | Clover | 261% |
| 3 | Lancaster | 211% |
| 4 | Blacksburg | 183% |
| 5 | Lancaster Breakfast | 133% |
| 6 | Emerald City | 105% |
| 7 | Union | 81% |
| 8 | Greenwood | 78% |
| 9 | Chester | 65% |
| 10 | Newberry | 63% |
| 11 | Fountain Inn | 62% |
| 12 | EClub of the Carolinas | 61% |
| 13 | Twin City of Batesburg-Leesville | 40% |
| 14 | Greater Anderson | 40% |
| 15 | Greenville | 37% |
| 16 | Anderson | 33% |
| 17 | Gaffney | 28% |
| 18 | York | 25% |
| 19 | Clemson-Calhoun | 24% |
| 20 | Easley | 22% |
| 21 | Seneca | 21% |
| 22 | Aiken Sunrise | 13% |
| 23 | Reedy River | 13% |
| 24 | Greenville East | 12% |
| 25 | Seneca Golden Corner | 11% |
| 26 | Greater Greer | 10% |
| 27 | North Spartanburg | 6% |
| 28 | Lake Wylie | 4% |
| 29 | Clemson | 3% |
| 30 | Greenville Breakfast | 1% |
| | | |

| 31 Lancaster | 27% |
|-------------------------|-------------|
| 32 Reedy River | 26 % |
| 33 Seneca Golden Corner | 23% |
| 34 Gaffney | 22% |
| 35 York | 20% |
| 36 Clinton | 20% |
| 37 Greater Greer | 17% |
| 38 Pickens | 16% |
| 39 Aiken | 15% |
| 40 Spartan West | 12% |
| 41 Greenville Breakfast | 12% |
| 42 Spartanburg | 9% |
| 43 Lancaster Breakfast | 9% |
| 44 Easley | 5% |
| 45 Mauldin | 2% |
| 46 Chester | 2% |
| 47 Rock Hill | 1% |
| 48 | 0% |
| 49 | 0% |
| 50 | 0% |
| 51 | 0% |
| 52 | 0% |
| 53 #N/A | #N/A |
| | |

| 31 | Spartanburg 1 | % |
|----------|---------------|----------|
| 32 | Walhalla 1 | % |
| 33 | 0 | % |
| 34 | | % |
| 35 | | % |
| 36 | | % |
| 37 | | % |
| 38 | | % |
| 39 | | % |
| 40 | | % |
| 41 | | % |
| 42 | | % |
| 43 | | % |
| 44 | | % |
| 45 | | % |
| 46 | | % |
| 47 | | % |
| 48 | | % |
| 49 | | % |
| 50 | | % |
| | | % |
| 51 52 | | % |
| | #N/A #N/ | |
| 53 | #IV/A #IV/ | ^ |

All Clubs Ranked by AF Per Capita

| 1 Greenwood | \$347.83 |
|------------------------------|-----------------|
| 2 Emerald City | \$319.15 |
| з EClub of the Carolinas | \$279.30 |
| 4 Newberry | \$263.57 |
| 5 Golden Strip Sunrise | \$176.67 |
| 6 North Spartanburg | \$123.33 |
| 7 Fort Mill | \$119.83 |
| 8 Clemson-Calhoun | \$119.68 |
| 9 Reedy River | \$106.41 |
| 10 Fountain Inn | \$106.30 |
| 11 Clemson | \$99.46 |
| 12 Greenville | \$96.52 |
| 13 North Greenville | \$95.25 |
| 14 Westminster | \$85.43 |
| 15 Clover | \$80.88 |
| 16 Twin City of Batesburg-Le | esville \$75.62 |
| 17 Lake Wylie | \$75.04 |
| 18 Seneca | \$74.80 |
| 19 Aiken Sunrise | \$73.21 |
| 20 Greater Anderson | \$72.93 |
| 21 The Foothills | \$69.74 |
| 22 Indian Land | \$67.92 |
| 23 Pleasantburg | \$67.40 |
| 24 Simpsonville | \$66.49 |
| 25 York | \$56.11 |
| 26 Blacksburg | \$51.67 |
| 27 North Augusta | \$51.19 |
| 28 Union | \$47.83 |
| 29 Inman | \$45.45 |
| 30 Anderson | \$42.91 |
| 31 Winnsboro | \$42.00 |
| 32 Greenville Breakfast | \$40.00 |
| 33 Aiken | \$30.99 |
| | |

All Clubs Ranked by Polio Per Capita

| 1 | Golden Strip Sunrise | \$161.67 |
|----|----------------------------------|----------|
| 2 | Clover | \$145.59 |
| 3 | EClub of the Carolinas | \$71.30 |
| 4 | Blacksburg | \$58.67 |
| 5 | Emerald City | \$52.31 |
| 6 | Chester | \$50.94 |
| 7 | Lancaster | \$42.19 |
| 8 | Union | \$38.59 |
| 9 | Newberry | \$28.57 |
| 10 | Greenwood | \$20.60 |
| 11 | Twin City of Batesburg-Leesville | \$20.00 |
| 12 | Greater Anderson | \$19.94 |
| 13 | Anderson | \$16.69 |
| 14 | Lancaster Breakfast | \$14.29 |
| 15 | York | \$13.89 |
| 16 | Fountain Inn | \$13.67 |
| 17 | Clemson-Calhoun | \$13.46 |
| 18 | Seneca | \$11.09 |
| 19 | Greenville | \$10.90 |
| 20 | Seneca Golden Corner | \$10.87 |
| 21 | Aiken Sunrise | \$8.87 |
| 22 | Reedy River | \$8.15 |
| 23 | Gaffney | \$7.29 |
| 24 | Greenville East | \$5.56 |
| 25 | Greater Greer | \$5.00 |
| 26 | Easley | \$4.90 |
| 27 | North Spartanburg | \$3.19 |
| 28 | Lake Wylie | \$2.13 |
| 29 | Greenville Breakfast | \$1.79 |
| 30 | Clemson | \$0.64 |
| 31 | Spartanburg | \$0.50 |
| 32 | Walhalla | \$0.24 |
| 33 | | \$0.00 |
| | | |

| 34 Clinton \$30.77 35 Gaffney \$28.02 36 Greenville East \$26.06 37 Seneca Golden Corner \$23.48 38 Spartan West \$22.50 39 Pickens \$16.28 40 Greater Greer \$15.00 41 Lancaster \$13.55 42 Easley \$9.80 43 Lancaster Breakfast \$8.93 44 Mauldin \$7.50 45 Spartanburg \$5.58 46 Chester \$1.89 47 Rock Hill \$1.16 48 \$0.00 50 \$0.00 51 \$0.00 52 \$0.00 53 #N/A #N/A | | | |
|---|----|----------------------|---------|
| 36 Greenville East \$26.06 37 Seneca Golden Corner \$23.48 38 Spartan West \$22.50 39 Pickens \$16.28 40 Greater Greer \$15.00 41 Lancaster \$13.55 42 Easley \$9.80 43 Lancaster Breakfast \$8.93 44 Mauldin \$7.50 45 Spartanburg \$5.58 46 Chester \$1.89 47 Rock Hill \$1.16 48 \$0.00 50 \$0.00 51 \$0.00 52 \$0.00 | 34 | Clinton | \$30.77 |
| 37 Seneca Golden Corner \$23.48 38 Spartan West \$22.50 39 Pickens \$16.28 40 Greater Greer \$15.00 41 Lancaster \$13.55 42 Easley \$9.80 43 Lancaster Breakfast \$8.93 44 Mauldin \$7.50 45 Spartanburg \$5.58 46 Chester \$1.89 47 Rock Hill \$1.16 48 \$0.00 50 \$0.00 51 \$0.00 52 \$0.00 | 35 | Gaffney | \$28.02 |
| 38 Spartan West \$22.50 39 Pickens \$16.28 40 Greater Greer \$15.00 41 Lancaster \$13.55 42 Easley \$9.80 43 Lancaster Breakfast \$8.93 44 Mauldin \$7.50 45 Spartanburg \$5.58 46 Chester \$1.89 47 Rock Hill \$1.16 48 \$0.00 50 \$0.00 50 \$0.00 51 \$0.00 52 \$0.00 | 36 | Greenville East | \$26.06 |
| 39 Pickens \$16.28 40 Greater Greer \$15.00 41 Lancaster \$13.55 42 Easley \$9.80 43 Lancaster Breakfast \$8.93 44 Mauldin \$7.50 45 Spartanburg \$5.58 46 Chester \$1.89 47 Rock Hill \$1.16 48 \$0.00 50 \$0.00 51 \$0.00 52 \$0.00 | 37 | Seneca Golden Corner | \$23.48 |
| 40 Greater Greer \$15.00 41 Lancaster \$13.55 42 Easley \$9.80 43 Lancaster Breakfast \$8.93 44 Mauldin \$7.50 45 Spartanburg \$5.58 46 Chester \$1.89 47 Rock Hill \$1.16 48 \$0.00 50 \$0.00 51 \$0.00 52 \$0.00 | 38 | Spartan West | \$22.50 |
| 41 Lancaster \$13.55 42 Easley \$9.80 43 Lancaster Breakfast \$8.93 44 Mauldin \$7.50 45 Spartanburg \$5.58 46 Chester \$1.89 47 Rock Hill \$1.16 48 \$0.00 50 \$0.00 51 \$0.00 52 \$0.00 | 39 | Pickens | \$16.28 |
| 42 Easley \$9.80 43 Lancaster Breakfast \$8.93 44 Mauldin \$7.50 45 Spartanburg \$5.58 46 Chester \$1.89 47 Rock Hill \$1.16 48 \$0.00 50 \$0.00 51 \$0.00 52 \$0.00 | 40 | Greater Greer | \$15.00 |
| 43 Lancaster Breakfast \$8.93 44 Mauldin \$7.50 45 Spartanburg \$5.58 46 Chester \$1.89 47 Rock Hill \$1.16 48 \$0.00 49 \$0.00 50 \$0.00 51 \$0.00 52 \$0.00 | 41 | Lancaster | \$13.55 |
| 44 Mauldin \$7.50 45 Spartanburg \$5.58 46 Chester \$1.89 47 Rock Hill \$1.16 48 \$0.00 49 \$0.00 50 \$0.00 51 \$0.00 52 \$0.00 | 42 | Easley | \$9.80 |
| 45 Spartanburg \$5.58 46 Chester \$1.89 47 Rock Hill \$1.16 48 \$0.00 49 \$0.00 50 \$0.00 51 \$0.00 52 \$0.00 | 43 | Lancaster Breakfast | \$8.93 |
| 46 Chester \$1.89 47 Rock Hill \$1.16 48 \$0.00 49 \$0.00 50 \$0.00 51 \$0.00 52 \$0.00 | 44 | Mauldin | \$7.50 |
| 47 Rock Hill \$1.16 48 \$0.00 49 \$0.00 50 \$0.00 51 \$0.00 52 \$0.00 | 45 | Spartanburg | \$5.58 |
| \$0.00 49 \$0.00 50 \$0.00 51 \$0.00 52 \$0.00 | 46 | Chester | \$1.89 |
| \$0.00 50 \$0.00 51 \$0.00 52 \$0.00 | 47 | Rock Hill | \$1.16 |
| 50 \$0.00 51 \$0.00 52 \$0.00 | 48 | | \$0.00 |
| \$0.00 52 \$0.00 | 49 | | \$0.00 |
| 52 \$0.00 | 50 | | \$0.00 |
| · | 51 | | \$0.00 |
| 53 #N/A #N/A | 52 | | \$0.00 |
| | 53 | #N/A | #N/A |

| 34 | | \$0.00 |
|----|------|--------|
| 35 | | \$0.00 |
| 36 | | \$0.00 |
| 37 | | \$0.00 |
| 38 | | \$0.00 |
| 39 | | \$0.00 |
| 40 | | \$0.00 |
| 41 | | \$0.00 |
| 42 | | \$0.00 |
| 43 | | \$0.00 |
| 44 | | \$0.00 |
| 45 | | \$0.00 |
| 46 | | \$0.00 |
| 47 | | \$0.00 |
| 48 | | \$0.00 |
| 49 | | \$0.00 |
| 50 | | \$0.00 |
| 51 | | \$0.00 |
| 52 | | \$0.00 |
| 53 | #N/A | #N/A |

All Clubs Ranked by Total AF Giving

| 1 | Greenwood | \$39,305 |
|----|----------------------------------|----------|
| 2 | Greenville | \$25,674 |
| 3 | Emerald City | \$20,745 |
| 4 | Newberry | \$20,295 |
| 5 | Fort Mill | \$9,826 |
| 6 | Clemson | \$9,350 |
| 7 | EClub of the Carolinas | \$7,541 |
| 8 | Aiken | \$5,579 |
| 9 | Greater Anderson | \$5,470 |
| 10 | Reedy River | \$4,895 |
| 11 | North Spartanburg | \$4,440 |
| 12 | North Greenville | \$3,524 |
| 13 | Seneca | \$3,441 |
| 14 | Clemson-Calhoun | \$3,351 |
| 15 | Simpsonville | \$3,192 |
| 16 | Anderson | \$3,175 |
| 17 | Pleasantburg | \$3,168 |
| 18 | Westminster | \$2,990 |
| 19 | Fountain Inn | \$2,870 |
| 20 | Aiken Sunrise | \$2,855 |
| 21 | Golden Strip Sunrise | \$2,650 |
| 22 | Union | \$2,200 |
| 23 | York | \$2,020 |
| 24 | Gaffney | \$2,017 |
| 25 | Lake Wylie | \$1,726 |
| 26 | Indian Land | \$1,630 |
| 27 | Twin City of Batesburg-Leesville | \$1,588 |
| 28 | Clover | \$1,375 |
| 29 | The Foothills | \$1,325 |
| 30 | Spartanburg | \$1,110 |
| 31 | North Augusta | \$1,075 |
| 32 | Winnsboro | \$1,050 |

All Clubs Ranked by Total Polio Giving

| 1 | Emerald City | \$3,400 |
|----|----------------------------------|---------|
| 2 | Greenville | \$2,900 |
| 3 | Chester | \$2,700 |
| 4 | Lancaster | \$2,700 |
| 5 | Clover | \$2,475 |
| 6 | Golden Strip Sunrise | \$2,425 |
| 7 | Greenwood | \$2,328 |
| 8 | Newberry | \$2,200 |
| 9 | EClub of the Carolinas | \$1,925 |
| 10 | Union | \$1,775 |
| 11 | Greater Anderson | \$1,495 |
| 12 | Anderson | \$1,235 |
| 13 | Blacksburg | \$880 |
| 14 | Lancaster Breakfast | \$800 |
| 15 | Gaffney | \$525 |
| 16 | Seneca | \$510 |
| 17 | York | \$500 |
| 18 | Twin City of Batesburg-Leesville | \$420 |
| 19 | Clemson-Calhoun | \$377 |
| 20 | Reedy River | \$375 |
| 21 | Fountain Inn | \$369 |
| 22 | Aiken Sunrise | \$346 |
| 23 | Seneca Golden Corner | \$250 |
| 24 | Easley | \$250 |
| 25 | North Spartanburg | \$115 |
| 26 | Greenville East | \$100 |
| 27 | Spartanburg | \$100 |
| 28 | Greater Greer | \$75 |
| 29 | Clemson | \$60 |
| 30 | Lake Wylie | \$49 |
| 31 | Greenville Breakfast | \$25 |
| 32 | Walhalla | \$8 |

| 33 Inman | \$1,000 |
|-------------------------|---------|
| 34 Lancaster | \$867 |
| 35 Clinton | \$800 |
| 36 Blacksburg | \$775 |
| 37 Spartan West | \$720 |
| 38 Pickens | \$700 |
| 39 Greenville Breakfast | \$560 |
| 40 Seneca Golden Corner | \$540 |
| 41 Lancaster Breakfast | \$500 |
| 42 Easley | \$500 |
| 43 Greenville East | \$469 |
| 44 Mauldin | \$225 |
| 45 Greater Greer | \$225 |
| 46 Rock Hill | \$100 |
| 47 Chester | \$100 |
| 48 | \$0 |
| 49 | \$0 |
| 50 | \$0 |
| 51 | \$0 |
| 52 | \$0 |
| 53 #N/A | #N/A |

All Areas Ranked by % of AF Goal Achieved

| 115.7% |
|--------|
| 67.0% |
| 47.3% |
| 44.6% |
| 36.4% |
| 33.8% |
| 28.0% |
| 27.5% |
| 27.3% |
| 21.4% |
| 20.2% |
| 14.9% |
| |

| 33 | | \$0 \$0 |
|----|------|------------|
| 34 | | \$0 |
| 35 | | \$0 |
| 36 | | \$0 |
| 37 | | \$0 |
| 38 | | \$0 |
| 39 | | \$0 |
| 40 | | \$0 |
| 41 | | \$0 |
| 42 | | \$0 |
| 43 | | \$0 |
| 44 | | \$0 |
| 45 | | \$0 |
| 46 | | \$0 |
| 47 | | \$0 |
| 48 | | \$0 |
| 49 | | \$0 |
| 50 | | \$0 |
| 51 | | \$0 |
| 52 | | \$0 |
| 53 | #N/A | #N/A |

All Areas Ranked by AF Per Capita

| A-9 AG Lori Kent | \$270.36 |
|-----------------------|--|
| A-10 AG Renee Stubbs | \$117.65 |
| A-3 AG Mike Taylor | \$87.42 |
| A-1 AG Cathy Golson | \$78.77 |
| A-11 AG Alex Grewe | \$68.22 |
| A-6 AG Lindsay Walker | \$61.78 |
| A-2 AG Frank Cox | \$50.51 |
| A-5 AG Babette Sabia | \$44.20 |
| A-12 AG Karen Culley | \$43.94 |
| A-8 AG Watson Dorn | \$39.92 |
| A-4 AG Marc White | \$25.16 |
| A-7 AG Joyce Morin | \$12.71 |
| | A-10 AG Renee Stubbs A-3 AG Mike Taylor A-1 AG Cathy Golson A-11 AG Alex Grewe A-6 AG Lindsay Walker A-2 AG Frank Cox A-5 AG Babette Sabia |

All Areas Ranked by Total AF Giving

| 1 A-9 AG Lori Kent | \$67,591 |
|-------------------------|----------|
| 2 A-3 AG Mike Taylor | \$33,395 |
| 3 A-10 AG Renee Stubbs | \$23,295 |
| 4 A-1 AG Cathy Golson | \$21,346 |
| 5 A-6 AG Lindsay Walker | \$13,282 |
| 6 A-8 AG Watson Dorn | \$11,097 |
| 7 A-11 AG Alex Grewe | \$8,937 |
| 8 A-12 AG Karen Culley | \$7,645 |
| 9 A-4 AG Marc White | \$7,270 |
| 10 A-2 AG Frank Cox | \$6,971 |
| 11 A-5 AG Babette Sabia | \$6,187 |
| 12 A-7 AG Joyce Morin | \$2,517 |