

District Governor Carol Burdette P.O. Box 493 Pendleton, SC 29670 864-934-5143 DG2018@Rotary7750.org

AUGUST 2018 ■ WWW.ROTARY7750.ORG

AUGUST: Membership and Extension Month SEPTEMBER: Basic Education and Literacy Month







YORK ROTARY HIGH ON COMMUNITY SERVICE

Members of the Rotary Club of York prepared and sold 8,000 hot dogs at the York Electric Cooperative's annual meeting (left). The club receives a "work fee" from the Co-Op of approximately \$2,000 which the club uses to support other annual projects. On another Saturday, club members (below) helped P.A.T.H. (Positive Affirmation to Helping) outreach program by organizing boxes of clothes in the storage area for the clothes bank.



MESSAGES FROM THE GOVERNOR...

Rotary light is shining bright

BY DG CAROL BURDETTE

It is amazing how quickly time goes by. The first month of the Rotary year has already come and gone.

I am happy to report to you that I have visited 15 of the 52 clubs. I have been received with gracious hospitality and have seen some "inspirational" evidence that the Rotary light is shining bright in South Carolina. With that being said, there is much work to be done.

I am a very goal oriented individual, and I have set some lofty goals for myself and for the district...why is this? Because as Rotarians we have the opportunity to make a difference, but it takes us being at our best around sharing the gift of Rotary with others in the form of asking them to join, giving to The Rotary Foundation, participating in service projects and promoting Rotary's public image. Doing all of that will also make you eligible for the Governor's Leadership Society.

Can't wait to get to your club. DG Carol

CART Challenge at 20%

You saw on the front page of the newsletter last month that I have set a high but possible goal for CART of \$100,000 by April 30, 2019. We are already at 20% of goal. Thanks to those who have taken me up on my challenge and the positive responses from the clubs I have visited.

CART Challenge Progress Meter 100 90 80 70 60 50 40 30 20 10

SEPT. 20 IN GREENWOOD

Membership Summit will give you ideas to grow your club

For Rotary to be relevant in the future, we must continue to grow our clubs; therefore, membership is the top priority for the year. To fill your toolbox with ideas of how to grow your membership, please join me at the Membership Summit on September 20th in Greenwood, SC. Details for registration are on DACdb. This is not just for club presidents, president-elects and membership chairs, but for every Rotarian in the district. I want us to have a full-house, it will help our effectiveness. You will not want to miss it.



A Project of the Rotary Clubs of North America www.cartfund.org

7750's \$100,000 CHALLENGE

For CART information and/or presentations

DG Carol is challenging us to raise \$100,000 for CART. If your club needs more information about what CART is or some tips on how you can increase your giving, or how to have a fundraiser just for CART, contact District 7750 CART Chair, Steve Black at 803-649-7552 or steveblack724@gmail.com.

Mail gifts to CART

District 7750 CART Fund, c/o Steve Black P.O. Box 1564, Aiken, SC 29802



CART Giving toward \$100,000 challenge April 1, 2018-June 30, 2018

	N	1embers	Per		١	1embers	Per
Club	Gifts	7/1/18	Capita	Club	Gifts	7/1/18	Capita
Abbeville	\$280.00	45	\$6.22	Lake Wylie	\$1,650.00	23	\$71.74
Aiken	\$2,602.92	178	\$14.62	Lancaster	\$865.18	67	\$12.91
Aiken Sunrise	\$555.11	39	\$14.23	Lancaster Breakfast	\$500.00	57	\$8.77
Anderson	\$816.13	74	\$11.03	Laurens	\$400.00	49	\$8.16
Batesburg-Leesville	\$10.98	18	\$0.61	Mauldin	\$177.00	30	\$5.90
Blacksburg	\$0.00	15	\$0.00	Newberry	\$32.93	79	\$0.42
Chester	\$246.27	53	\$4.65	North Augusta	\$63.67	21	\$3.03
Clemson	\$1,807.99	96	\$18.83	North Greenville	\$0.00	39	\$0.00
Clemson-Calhoun	\$322.72	30	\$10.76	North Spartanburg	\$0.00	36	\$0.00
Clinton	\$0.00	26	\$0.00	Pickens	\$0.00	43	\$0.00
Clover	\$449.05	17	\$26.41	Pleasantburg	\$0.00	47	\$0.00
E Club	\$601.38	27	\$22.27	Rock Hill	\$711.29	86	\$8.27
Easley	\$0.00	51	\$0.00	Seneca	\$0.00	46	\$0.00
Emerald City	\$323.89	65	\$4.98	Seneca Golden Corner	\$39.52	23	\$1.72
Fair Play	\$0.00	17	\$0.00	Simpsonville	\$809.23	49	\$16.51
Fort Mill	\$726.05	82	\$8.85	Spartan West	\$0.00	32	\$0.00
Fountain Inn	\$149.28	27	\$5.53	Spartanburg	\$2,500.00	202	\$12.38
Gaffney	\$130.00	72	\$1.81	Special Events	\$370.00		
Golden Strip Sunrise	\$0.00	15	\$0.00	The Foothills	\$96.60	19	\$5.08
Greater Anderson	\$35.13	76	\$0.46	Twin City	\$573.06	21	\$27.29
Greater Greer	\$455.48	15	\$30.37	Union	\$0.00	46	\$0.00
Greenville	\$718.30	266	\$2.70	Walhalla	\$0.00	34	\$0.00
Greenville Breakfast	\$114.18	16	\$7.14	Westminster	\$87.38	35	\$2.50
Greenville Evening	\$124.70	36	\$3.46	Winnsboro	\$26.34	26	\$1.01
Greenville East	\$79.11	17	\$4.65	Woodruff	\$0.00	11	\$0.00
Greenwood	\$575.26	113	\$5.09	York	\$383.25	36	\$10.65
Indian Land	\$0.00	26	\$0.00	TOTAL	\$20,409.38		
Inman	\$0.00	22	\$0.00				

Four have matched DG's challenge to give \$1,000 to CART

Since the Governor issued a challenge to match her personal gift of \$1,000 in memory of her friend Fonda for gifts to the CART Fund, three individuals and a couple have stepped up to give \$1,000.

- Prudence Taylor, Emerald City
- Lorraine Angelino, Emerald City
- Michelle Moore, North Greenville
- Frank & Crossie Cox, Clemson-Calhoun

Thanks to all of them for being the first CART Champions. Please let Governor Carol know if you'd like to join in being named a CART Champion.

The CART Fund provides funds for cutting











Prudence Michelle Lor

Lorraine

Crossie and Frank

edge research to cure Alzheimer's disease. It all started in 1996 with Rotarians putting their loose change in blue buckets each week.

Since then \$5.8 million have been invested into research.



Greer club was impetus for woman from UK joining Rotary

BY WANDA K. MOORE

Rotary Club of Greater Greer

Cate Whitewood, immediate past president of the Tintinhull, Somersett Rotary Club in England, spoke at the Rotary Club of Greater Greer, recognizing the club for being the stimulus she needed to join the club in England.

Cate had attended the Greer club over the years when she was visiting her upstate friend, club member Robin Johnson. She enjoyed the Greer club's fellowship, its family atmosphere, learning what Rotary was all about, and hearing about the various projects of the club.

She says that Rotary International's "Service Above Self" became her own personal adopted motto, and that she hoped she exemplified it during her presidential year.

Cate reviewed with the Greer club some of the highlights of her year as president in England, especially those which involved helping others, such as: Raising funds for local town of Yeovil's Food Bank at Christmas, packing school bags, fundraising for Kids Out (to be able to take disadvantage children to a fun park), supporting the Purple Community Fund to help children out of poverty, supporting financially the Children's Hospice South West , supplying the Primary School in Tintinhull with a dictionary for each student.

England's District 1200 International Projects has so far funded six wells. She gave a brief presentation at the meeting on the well project: "Choices: Clean or Dirty Water."

Other recent speakers at Greer have included former State Senator Lewis Vaughn, National Director of the Korean War Veterans Association, who spoke on the Korean War Memorial; and Cecelia Rodriquez and Austin Barrett with the Homeless Management Information System (HMIS) who spoke on "The Fight to End Homelessness."





Cate Whitewood of Rotary Club in England and Diana Parker, president of Rotary Club of Greater Greer.

THE ROTARY CLUB OF GREATER

GREER has changed its weekly meetings from breakfast to lunch which seems to better fit the members' schedule, and is anticipated to attract new members. The club meets on Tuesdays from 12:30 – 1:30 p.m. in the private dining room of Wild Ace Pizza in downtown Greer.

MEMBERSHIP DEVELOPMENT: JUNE FIGURES

33_{New Members} 107_{Terminated Members} (0 deceased) -74_{Net for month}

These figures are from the District and Club database and are not official RI numbers.

These are for June. Final year-end figures are still being compiled by RI.

GREATER ANDERSON MAKES INTERACT ADVISOR PAUL HARRIS FELLOW

The Rotary Club of Greater Anderson presented a Paul Harris Fellow to Sarah Rinker, the Interact Club Advisor for T. L. Hanna High School.

Greater Anderson wholly supports Sarah's efforts, and the club's board approved making the award from club points, to include every member in giving the award.

In the past year, Sarah received Teacher of the Year recognition for her work with AP level classes, and is doing outstanding work with Interact—getting students involved and leading them through fund raising and service projects —including Rise Against Hunger (13,000 meals packed) and Lights of Hope (largest group participating).

Sarah's parents attended the presentation, and Sarah's mom Nancy is a past president and member of the Rotary Club of Winchester, VA, and was honored to pin her daughter. Sarah's father, Dudley, is a member of the Lions Club. Both are Paul Harris Fellows.



Sarah Rinker receives her Paul Harris Fellow. Her mother Nancy, a Rotarian from Virginia, was present to give Sarah her Paul Harris pin; and she gets a big hug from her dad. Dudley.

Alan Swavely, a T. L. Hanna Interact Club member, rising senior, and 2018 RYLA participant attended the meeting at which Sarah was recognized.



Who's a member of a Fellowship or RAG? Let Barbara know

BY BARBARA SHAYEB-HELOU, BSH6890@AOL.COM

7750 Fellowship and RAGS Chair

I have a big thank you to the Rotary Club of Rock Hill for inviting me to speak about Rotary Action Groups and Fellowships. Nobody got sick or fell asleep. See—inviting me to your club could provide an interesting and entertaining meeting.

I am still looking for

Rotarians in our District who are members of a Fellowship or RAG who can share their stories with me and others in 7750.

Rotary has had a Peace Corps partnership in the USA. Please view Peace Fellow Summer Lewis in her Ted Talk(via YouTube). She explains how Rotary partners to create pockets of Peace. I originally met this woman at the Rotary International Convention in Sydney. She is very focused, looks for more in life by assisting others.

A member of the Peace Fellowship, Mark Zober from Israel was in the Peace Corps from 1995-99. At that time he was one of 24 Peace Corps volunteers in Mongolia. Today we have 1,275 Peace Corp volunteers there. How the world has changed.





Top, Lake Wylie Rotary Club and guests. Above, president David Redding, Assistant Governor Lindsay Walker, President Elect, Amy Gulig Strong, District Governor Carol Burdette, and Karen van Vierssen.

Lake Wylie launches cash raffle fundraiser

BY ANNE VIOLANTI

Rotary Club of Lake Wylie

District Governor Carol Burdette and Assistant Governor Lindsay Walker visited the Rotary Club of Lake Wylie in July. Carol is a great speaker and truly an ambassador for the year of "Be the Inspiration."

The club also launched a new cash raffle fundraiser. Contact Anne Violanti at amviolanti@yahoo.com to purchase a ticket for the \$5,000 cash prize.



YORK DONATES PART OF BASH PROCEEDS TO SUPPORT EARLY LEARNING

The Rotary Club of York donated \$3,642.08 to the Dolly Parton Imagination Library. The funds were a portion of the proceeds from 2018 Beach Bash.

Accepting the check was Tom Faulkenberry, Interim Superintendent for the local school district, and Teresa Creech, Executive Director of the Early Learning Partnership of York County.

In five years of having the Beach Bash the York Rotary Club has donated \$31,741.97 to the Early Learning Partnership of York County in support of the Dolly Parton Imagination Library.







WALHALLA ROTARIAN UPDATES GOLDEN CORNER ON NEEDS IN HAITI

Jordanie Mertil, center, a member of the Walhalla Rotary Club who works with relief efforts in Haiti, recently updated the Golden Corner Rotary Club about ongoing projects that help children who have been impacted by hurricanes and earthquakes. Pictured with Jordanie are Golden Corner Rotarian Jon Adams, left, and club president Steve Rushton.



24 YEARS PERFECT ATTENDANCE

Golden Corner Rotarian and Upstate Realtor Lorraine Harding received her pin for 24 years of perfect attendance.



TRACK RELAY FUNDRAISER TO BE EXPANDED

Chris White, right, head track coach at Seneca High School and a coordinator for the Golden Corner Rotary Club's Tri-State Relays, recently updated the club on future plans to expand the annual track meet and fundraiser for the Golden Corner Rotary Club. White and Eddie Perry, left, executive director for the track meet, plan to expand the meet to include teams from throughout the southeast.



Deadline for September newsletter is August 23.

Send items to newsletter editor Sue Poss, editor@rotary7750.org.

Articles received after Aug. 23 will be used in October.

Trip to Haiti planned for October

Partners in Literacy Haiti is sponsoring a trip to the Central Plateau of Haiti in October. Haitian native Marie Flore Chipps, who has been in our district often, will host, and DG Carol Burdette will participate. The dates are Oct. 18-23 with the option to stay until Oct. 28.

A FEW FACTS ABOUT HAITI AND THE TRIP

French and Kreyòl are the country's languages; we'll have a translator. The area we serve is the largest and poorest area in Haiti.

Partners in Literacy Haiti team work is enjoyable and meeting Haitian teachers and students a pleasure.

This will be an authentic travel experience.

If you go, do this beforehand

Ask us for guides on health, safety, and customs for traveling and staying in Haiti.

Attend a ZOOM orientation meeting Saturday morning, Sept. 8.

Tentative Costs for a One Week Stay

Roundtrip airfare from Atlanta to Port-Au-Prince - \$1,000 Transportation costs to and from the airport and in-country- \$100 Lodging and two meals \$75 per day for seven days - \$600

Students

Request an application.

Apply for a partial stipend.

Provide a signed parental consent form.

Steps to Join Us

Call Rita Yarbrough, our Haiti Visits Manager, (803) 276-1813



Traveling to Haiti's Central Plateau offers an opportunity to do good work and see beautiful settings. We will tour artistic and historic sites in Port au Prince, then ride up-country through mountains and villages along Route #3, the National Highway, completed in 2012 by the European Union. The route passes through Mirebalais, a growing city, and alongside the pristine mountains surrounding Lake Péligre.

We will visit the libraries Partners in Literacy Haiti has started and meet the children they serve. As time permits, we'll visit the PILH Cange Library and the Artisan House founded by Jackie Williams (e-club member) and the farms and technical school established and run by Charles (Greenviile Club) and Giullaine Warne.


Step right up:

ARTICLE IN THE ROTARIAN ON MEMBERSHIP MIGHT NOT INSPIRE YOU TO WEAR A TURKEY SUIT BUT IT COULD HELP YOU INCREASE YOUR MEMBERSHIP

BY IPDG ED IRICK

District Membership Chair

We are one month into Rotary year 2018-2019, and your club should be continuing to focus on increasing its membership and improving the Rotary experience for its current members. As a club member you are a de facto member of your club's membership committee, so I encourage you to read the article in the latest issue of the Rotarian magazine entitled Step Right Up. (Click the graphic for a pdf version of the article.) It will give you ideas as to how you can fulfill your role as a member of the membership committee. Perhaps you will even be inspired to wear a turkey suit!



Click the graphic to read the article.

Greenville Evening presents checks to 2018 Duck Derby grant recipients



The 14th Annual Reedy Falls Duck Derby accomplished a new record this year: All 10,000 yellow ducks were adopted for the first time. This meant that the Rotary Club of Greenville Evening raised more than \$70,000 to distribute among the grant recipients. They were able to add to this amount with some matching grants from Rotary District 7750. Grants were awarded at the club's meeting on July 24.

The recipients of this year's grants are:

Girls on the Run

Greenville Police Department 2018 Office Alan Jacobs GREAT Camp

Habitat for Humanity of Greenville County

Mauldin Miracle League

The Logos Theater (Academy of the Arts)

SWITCH - fighting human trafficking and sexual exploitation in the Upstate

Trees Greenville

United Ministries

Carolina Youth Symphony

Early Act First Knight – at Cashion Elementary, Powdersville Elementary &

Middle School

Honduras Water Project



NEW OFFICERS INSTALLED AT NORTH GREENVILLE

DG Carol Burdette, left, installed the new officers at the Rotary Club of North Greenville on July 27. From left are Randy Vogenberg. President; David Carson. Director; Linda Long. Secretary; Mark Peters. President Elect; Mike Morris. Treasurer; Brian Disher. Director: Annette Cook. Director: Lewis Barker. Foundation committee cochair.

Advertise Rotary on the back of your car (no bumper sticker required)

BY STEVE SOKOL

D7750 License Plate Chair

One of the initiatives of Governor Carol for this year is to "Be an Inspiration" to improve the name recognition on the Rotary brand. Part of this effort is yo expand the use of Rotary custom license plates.

It is easy and inexpensive to carry the Rotary brand on a vehicle that is licensed in our state. There is a simple form to complete and a cost of \$50 for the initial plate and a lesser cost each additional year. If you are driving a truck, the fee is slightly higher. Note that this fee is in addition to the normal fees.

For complete details, go to Rotary7750.org/document/rotary-license-plates. While you are on the computer reading this, would be a good time to look at the very simple form!!

If you have any questions,



Whether you are driving a sporty Z4, being admired by Sarah Mansbach, Rita Yarbrough and Carol Burdette, or a pick-up, the Rotary license tag says a lot about who you are! Get yours now for just a small upcharge to the regular cost of a tag.

email plates@rotary7750.org.

There is more information coming including a contest between clubs and maybe some fun activities and fellowship included.



Fall opportunties to strengthen your club and increase your knowledge of Rotary

MEMBERSHIP SUMMIT

Thursday, Sept. 20

Piedmont Technical College 620 North Emerald Road Greenwood, SC Agenda

> 8:30 am Check-In / Networking 9:00 am Summit Start

Noon Lunch 3:30 pm Adjourn

\$15 per person

Questions: dg2015@rotary7750.org

DISTRICT TRAINING ASSEMBLY (Treasurer, Secretary, DACdb, PI/)

Friday October 26

8:00 AM - 3:30 PM Piedmont Technical College 620 North Emerald Road Greenwood, SC

FOUNDATION AWARDS BANQUET & SEMINARS

Thursday, Nov. 29

Spartanburg Methodist College 1000 Powell Mill Road Spartanburg, SC 29301 1:00 PM until after dinner and speaker, Rotary Foundation Trustee Chair and Past Rotary International President (2013-2014) Ron Burton.

ANY ROTARIAN IS INVITED TO PARTCIPATE IN ANY OF THESE EVENTS. YOU DO NOT HAVE TO HOLD A PARTICULAR POSITION IN YOUR CLUB TO GET VALUE FROM THESE WORKSHOPS.

November Foundation Event is for EVERYBODY!

Learn more about how your gifts are used to make a difference around the world

NOVEMBER 29 at Spartanburg Methodist College

Featuring Past RI president and Foundation Trustee Chair Ron Burton

- 1:00pm 9:00pm
- Registration will open soon. Limited to 275.
- Workshops in the afternoon to help you better understand the Foundation, including one led by PDG Gary Goforth, e-Club of the Carolinas, who will talk about District and Global Grants.
- •Dinner and remarks in the evening.

A MILLION DOLLAR

RECEPTION (by invitation only) will be

held at 5 p.m. To qualify to attend the reception and be counted in the Million Dollars you must meet one of the following criteria between January 1, 2018 and December 31, 2018:

- Become a first time Major Donor or next level Major Donor
- 2. Be in the Paul Harris Society and contribute \$3,000 or more
- 3. Make a Major Gift of \$10,000 or more



- 4. Become a new Bequest Society member leaving \$10,000 or more in your will (or other method) or increase a current Bequest by \$10,000 or more
- 5. Become an Arch Klumph Society member by contributing \$250,000 or more

Eleven 11 couples have qualified for the Million Dollar Reception with gifts totaling over \$436,000 as of July 29, 2018.

If you are interested in making a gift to The Rotary Foundation that qualifies you to attend the Million Dollar Reception, please contact the District Rotary Foundation Chair, Lorraine Angelino at dg2013@rotary7750.org or call 864-554-0598.

DISTRICT FOUNDATION CHAIR

Lorraine Angelino 118 Leyland Court Greenwood, SC 29649 864.554.0598 dg2013@rotary7750.org





2017-18 District 7750 **Rotary Foundation Giving FINAL**

JULY 1, 2017-JUNE 30, 2018

100% OF YEAR COMPLETE						
Annual Fund Goal	\$ 427,368					
	(53 of 53 – 100%)					
Annual Fund Total						
	\$ 402,821					
	(94.3% goal)					
Annual Fund Per Capita	\$ 151.61					
	(2657)					
Endowment Fund	\$ 252,700					
PolioPlus Goal	\$ 131,799					
D 1: DI	(53 of 53 – 100%)					
PolioPlus	\$ 150,212 (114% goal)					
Total Civina	\$ 805,732					
Total Giving \$0 AF Clubs	\$ 605,732 0					
\$0 AF Clubs	(53 of 53 – 100%)					
\$0 Polio Clubs	0					
ÇO I ONO CIUDS	(53 of 53 – 100%)					
DDF Transfer – Polio	\$ 40,000					
Major Gifts	5					
Major Donors	6					
Paul Harris Fellows	491					
Bequest Society	2					
Benefactors	20					
EREY	2123					
	7 members – 80%)					
Sustaining Members	1362					
J	(2657 - 51.3%)					
Paul Harris Society Eligible	105					
(125	members – 84.0%)					
Paul Harris Society Membe	ers 110					
Rotary Direct						
	77					
LL-TIME FOR DISTRICT						

Paul Harris Fellows	5068
Benefactors	785
Bequest Society	92
Major Donors	77

2018-19 District 7750 **Rotary Foundation Giving**

THROUGH 7/28/2018 7.67% OF YEAR COMPLETED

Annual Fund Goal	\$ 460,942
	(52 of 52 – 100%)
Annual Fund Total	\$ 29,989
	(6.5% goal)
Annual Fund Per Capita	\$ 151.61
	(2657)
Endowment Fund	\$ 1,000
PolioPlus Goal	\$ 165,274
	(52 of 52 – 100%)
PolioPlus	\$ 4,080
	(114% goal)
Total Giving	\$ 35,069
\$0 AF Clubs	20
*0 = 1: 01 I	(32 of 52 – 61.5%)
\$0 Polio Clubs	43
DDE Touris Della	(9 of 52 – 17.3%)
DDF Transfer – Polio	\$ 42,000
Major Gifts	1
Major Donors	0
Paul Harris Fellows	32
Bequest Society	0
Benefactors	5
EREY	152
	7 members – 5.7%)
Sustaining Members	39
5 III . 6 5	(2657 – 1.5%)
Paul Harris Society Eligible	10
·	0 members – 9.1%)
Paul Harris Society Member	
Rotary Direct	75
ALL-TIME FOR DISTRICT	

Paul Harris Fellows	5077
Benefactors	789
Bequest Society	93
Major Donor	78v

Membership Champions (33 new members and their sponsors in June)

<u> </u>	•		
New Member	Club	Sponsor	Classification
Arnett, Ray (RAY)	Anderson		Clergy
Braswell-Amin, Kristine (KRISTINE)	Greenville	Scott Stephens/David Krysh	
Bronson, Kevin (KEVIN)	Greenville	Ramona Farrell/David Krysh	
Caldwell, Brett (BRETT)	Greenville	James B. Garland/Gary F. Caldwell	Construction
Callaham, Becky (BECKY)	Greenville	Doris Haley	Non-Profit
		Beth Padgett	
Cavallini, Felicia (FELICIA)	Blacksburg	Megan A. Anderson	College Professor
Clifton, Kay (KAY)	Greenville Evening	Philip B. Watson	
Dant, Donna (DONNA)	Greenville Evening	Klaus Ruter	Senior Directior of Develpoment
Dowd, Pamela G (PAMELA)	Seneca Golden Corner	Jonathan E. Adams	Develpoinem
Dunagan, Rodney (RODNEY)	Laurens	Jaselyn Shante Jennings	
Erikson, Robert Bruce (BOB)	Aiken	John B. Dangler	Manufacturing-Industrial
Fish, Julianne (JULIE)	Greenville	Robert E. Howard/Terry R. Weaver	Transferding madernar
Forest, Ellis (ELLIS)	Greenville	Scott Stephens	
Torest, Ellis (EEEIS)	Greenvine	Walker C. Smith	
Fowler, Stephen (STEPHEN)	Greenville	Jane Dyer/George Fletcher	
Hawley, William W. (BILL)	York	Julie Byelf George Flerener	
Hicks, David (DAVE)	Pleasantburg	<u> </u>	Hotel Management
Kelley-McLeod, Stone (STONE)	Spartanburg	Cynthia J. Kelly	Investment Analyst
Kramer, Tracy (TRACY)	Pleasantburg	Jon M Rogers Henry Dupre	Educator
Lattimore, Ray (RAY)	Greenville	Dee Kivett/Bob Howard	Eddedioi
Lee, Patrick W. (PATRICK)	Seneca Golden Corner	Dec Riveri/Bob Howard	
McCormack, Luke (LUKE)	Newberry	John L. Glasgow	Banker
Meadors, Zane (ZANE)	Greenville	J. Bryan Little Jr./Walker Smith	
Metzel, Harold (HAROLD)	The Woodlands (Greenville Satellite)	Angelo Tartaro/James Puryear	
Miller, Teresa (TERESA)	Greenville	Joan Burket/Judith Prince	
Mullinax, Joe Carlton (JOE)	Spartanburg	Angela M. Viney	Marketing Advanced Media
Ovenden, James A. (JIM)	Spartanburg	Koger M. Bradford	Financial - Loans
Randall, Amy (AMY RANDALL)	Greenville	Max Cochran	Photographer
		Terry R. Weaver	
Renner, Carla (CARLA)	Greenville	Donna Gottschall/Judith Prince	
Ring, Nick (NICK)	Greenville	Dolly M. Durham-Montgomery/	
- -		Laura Moore	
Rosario, Natalia (NATALIA)	Spartanburg	Max T. Hyde Jr.	Municipal Government
Sabillon, Christy (CHRISTY)	Spartanburg	Eric J. Levitt	Marketing
Tatem, JT Jim (JT)	Greenville East	Janice E. Butler	Business Advisor
Youngblood, Alison (ALISON)	Anderson		Business

Foundation and Membership pages ahead: Check the trends

Following this page are several pages of information on Foundation giving and membership trends. These figures come from Rotary International and are the official figures.



Rotary District 7750 Membership Gain & Rotary Foundation Monthly Progress Report June 30, 2018

A r Club	7/1/2018 Member Goal	Current Members 6-30-18	Member Gain 6-30-18	AF Actual 2016-17	AF Goal 2017-18	AF Goal Shortfall vs. LY	% of AF Goal Achieved 2017-18	AF Per Capita 2017-18	AF Month	AF YTD 2017-18	Polio Actual 2016-17	Polio YTD 2017-18	Polio Per Capita 2017-18	Polio Goal 2017-18	Polio % of Goal
1 Anderson	75	74	11	10,735	\$9,240	\$1,495	120.1%	\$176	\$4,923	\$11,098	\$2,541	\$5,101	\$81	\$3,850	132.5%
1 Clemson	100	96	3	13,549	\$14,000		93.9%	\$141	\$122	\$13,144	\$1,974	\$2,031	\$22	\$2,100	96.7%
1 Clemson-Calhoun	31	30	2	3,687	\$3,920		70.4%	\$99	\$555	\$2,760	\$2,153	\$2,025	\$72	\$1,680	120.5%
Greater Anderson	80	76	5	14,990	\$12,045	\$2,945	142.7%	\$242	\$1,795	\$17,190	\$4,113	\$3,824	\$54	\$3,285	116.4%
A-1 AG Crossie Cox	286	276	21	42,960	\$39,205	\$3,755	112.7%	\$173	\$7,395	\$44,192	\$10,781	\$12,980	\$51	\$10,915	118.9%
2 Fair Play	17	0	-15	945	\$1,349		37.1%	\$33	\$0	\$500	\$654	\$25	\$2	\$584	4.3%
2 Seneca	47	46	0	6,362	\$4,300	\$2,062	186.3%	\$174	\$269	\$8,010	\$2,657	\$1,170	\$25	\$2,150	54.4%
2 Seneca Golden Corner	28	23	1	2,950	\$3,500		96.0%	\$153	\$2,080	\$3,360	\$1,660	\$800	\$36	\$1,000	80.0%
2 Walhalla	30	34	5	1,252	\$3,000		33.3%	\$34	\$0	\$1,000	\$1,325	\$3,450	\$119	\$750	460.0%
2 Westminster	33	35	1	7,956	\$6,688	\$1,268	73.1%	\$144	\$125	\$4,890	\$2,193	\$2,064	\$61	\$1,800	114.7%
A-2 AG Frank Cox	155	138	-8	19,464	\$18,837	\$627	94.3%	\$122	\$2,474	\$17,760	\$8,489	\$7,509	\$51	\$6,284	119.5%
3 Greenville	291	266	3	58,139	\$61,215		75.3%	\$175	\$1,650	\$46,108	\$6,355	\$11,580	\$44	\$6,095	190.0%
3 Greenville Breakfast	20	16	1	4,265	\$4,140	\$125	51.8%	\$143	\$10	\$2,145	\$2,023	\$1,300	\$87	\$918	141.6%
3 Greenville East	29	17	-2	2,893	\$4,520		58.8%	\$140	\$388	\$2,656	\$1,101	\$450	\$24	\$1,000	45.0%
3 North Greenville	42	39	1	3,055	\$3,100		148.5%	\$121	\$75	\$4,605	\$1,731	\$1,300	\$34	\$1,500	86.7%
3 Pleasantburg	47	47	4	12,624	\$8,385	\$4,239	139.7%	\$272	\$569	\$11,717	\$6,196	\$6,922	\$161	\$5,074	136.4%
A-3 AG Mike Taylor	429	385	7	80,976	\$81,360		82.6%	\$178	\$2,692	\$67,231	\$17,405	\$21,552	\$57	\$14,587	147.8%
4 Inman	25	22	2	1,100	\$2,000		142.5%	\$143	\$950	\$2,850	\$210	\$345	\$17	\$250	137.9%
4 North Spartanburg	47	36	-6	4,900	\$7,140		113.6%	\$193	\$2,763	\$8,108	\$3,237	\$1,863	\$44	\$1,806	103.1%
4 Spartan West	28	32	5	4,625	\$2,500	\$2,125	113.8%	\$105	\$520	\$2,845	\$925	\$525	\$19	\$1,000	52.5%
4 Spartanburg	200	202	13	5,345	\$2,500	\$2,845	364.8%	\$48	\$5,810	\$9,120	\$11,618	\$10,850	\$57	\$12,000	90.4%
A-4 AG Pete Crandall	300	292	14	15,970	\$14,140	\$1,830	162.1%	\$82	\$10,043	\$22,923	\$15,989	\$13,582	\$49	\$15,056	90.2%
5 Blacksburg	14	15	2	597	\$1,000		66.6%	\$51	\$0	\$666	\$355	\$450	\$35	\$500	90.0%
5 Clover	23	17	-5	2,573	\$2,600		68.0%	\$80	\$794	\$1,769	\$4,356	\$2,819	\$128	\$4,375	64.4%
5 Gaffney	75	72	-1	6,986	\$6,800	\$186	115.8%	\$108	\$1,634	\$7,874	\$1,409	\$1,468	\$20	\$204	719.6%
5 York	39	36	-2	9,033	\$9,135		91.3%	\$219	\$1,654	\$8,340	\$1,821	\$1,818	\$48	\$2,000	90.9%
A-5 AG Rob Hanley	151	140	-6	19,188	\$19,535		95.5%	\$128	\$4,082	\$18,649	\$7,941	\$6,555	\$45	\$7,079	92.6%
6 Fort Mill	99	82	-3	28,757	\$31,300		97.7%	\$360	\$2,204	\$30,573	\$2,520	\$2,290	\$27	\$2,000	114.5%
6 Indian Land	35	26	-2	4,195	\$3,500	\$695	93.2%	\$116	\$1,231	\$3,261	\$933	\$150	\$5	\$500	30.0%
6 Lake Wylie	29	23	2	2,325	\$3,240		111.7%	\$172	\$140	\$3,620	\$682	\$1,201	\$57	\$700	171.6%
6 Rock Hill	105	86	-17	14,620	\$10,000	\$4,620	101.1%	\$98	\$0	\$10,107	\$2,778	\$1,650	\$16	\$2,500	66.0%
A-6 AG Mary Sieck	268	217	-20	49,897	\$48,040	\$1,857	99.0%	\$201	\$3,576	\$47,561	\$6,912	\$5,291	\$22	\$5,700	92.8%

To Chester S. S. S. S. 1 2,710 \$3,000 \$44,85 \$1,716 \$1,716 \$1,220 \$78 \$1,775 \$23,775 \$7 \$1,668 \$4,231 \$15,676 \$8.3 \$1,065 \$5,000 \$200,000 \$900 \$15 \$3,350 \$25,775 \$7 \$1,668 \$4,230 \$1,805 \$18,475 \$15,000 \$1,805	A r a e	Club	7/1/2018 Member Goal	Current Members 6-30-18	Member Gain 6-30-18	AF Actual 2016-17	AF Goal 2017-18	AF Goal Shortfall vs. LY	% of AF Goal Achieved 2017-18	AF Per Capita 2017-18	AF Month	AF YTD 2017-18	Polio Actual 2016-17	Polio YTD 2017-18	Polio Per Capita 2017-18	Polio Goal 2017-18	Polio % of Goal
7 Unrabsorder Breakfast 67 57 -4 4.805 53.000 51.805 185.4% 591 54.513 55.561 5872 5825 59 5800 110.807 7 Unrabsorder 28 26 -2 1.630 51.631 51.902 148.3% 586 58.71 586 58.71 586 58.71 8 Alken 192 178 -3 34.625 53.304 53.311 58.8% 58.6 58.71 58.4% 59.8 8 Alken Surrise 40 39 5 75.18 55.000 52.518 58.75 51.8 52.25 54.025 52.26 58.210 58.21 58.000 52.14 8 Balesbury-Leavoille 20 18 1 2.100 52.400 40.6% 557 50 59.75 51.355 52.011 5118 5800 251.4% 8 North Augusta 25 21 3 2.400 52.401 510.000 52.400 40.6% 557 50 59.75 51.355 52.011 5118 5800 251.4% 8 Turn City of Batesbury-Leavoille 23 21 3 4.180 53.710 54.50 90.3% 5186 5100 53.341 5984 51.510 584 59.230 129.6% 8 Alken Surrise 48 45 -2 4.927 58.000 50.650 51.86 51.00 53.341 5984 51.510 584 59.230 129.6% 9 Abbeville 48 45 -2 4.927 58.000 60.65% 54.650 51.60 53.341 5984 51.510 584 59.230 129.6% 9 Greenwood 120 113 2 21.197 51.600 52.500	7	Chester	55	53	-1	2,710	\$3,000		148.8%	\$83	\$1,000	\$4,465	\$1,766	\$4,220	\$78	\$1,775	237.7%
Third Note	7	Lancaster	68	67	7	1,668	\$4,331		115.6%	\$83	\$1,065	\$5,006	\$2,500	\$900	\$15	\$3,050	29.5%
A-7 AG Rebeca Melton 218 203 0 10,313 \$11,962 145,33% \$586 \$6,578 \$17,384 \$54,864 \$6,510 \$522 \$55,950 199,4%	7	Lancaster Breakfast	67	57	-4	4,805	\$3,000	\$1,805	185.4%		\$4,513	\$5,563		\$525	\$9	\$500	105.0%
8 Aiken Survise	7	Winnsboro	28	26	-2	1,630	\$1,631		144.1%	\$84	\$0	\$2,350	\$27	\$865	\$31	\$625	138.4%
Refer Surrise		A-7 AG Rebecca Melton	218	203	0	10,813	\$11,962		145.3%	\$86	\$6,578	\$17,384	\$4,864	\$6,510	\$32	\$5,950	109.4%
Refer Surrise	8	Aiken	192	178	-3	34,625	\$31,304	\$3,321	80.8%	\$140	\$4,227	\$25,283	\$6,371	\$5,498	\$30	\$4,860	113.1%
North Augusta 25 21 3 2,400 52,415 100.0% 5134 5920 52,415 51.163 5250 514 51.260 19.8%	8	Aiken Sunrise	40	39	5	7,518	\$5,000	\$2,518	80.5%	\$118	\$225	\$4,025	\$2,363	\$2,810			156.1%
R Eucle Part Pa	8	Batesburg-Leesville	20	18	1	2,100	\$2,400	ĺ	40.6%	\$57	\$0	\$975	\$1,355	\$2,011	\$118	\$800	251.4%
Resville	8	North Augusta	25	21	3	2,400	\$2,415		100.0%	\$134	\$920	\$2,415	\$1,163	\$250	\$14	\$1,260	19.8%
9 Abbeville	8		23	21	3	4,180	\$3,700	\$480	90.3%	\$186	\$100	\$3,341	\$984	\$1,510	\$84	\$600	251.7%
Second Clay Control of the Carolinas 34 27 -2 6,655 S4,700 S1,955 186,6% S302 S1,642 S8,772 S1,179 S2,343 S81 S1,400 167,3%		A-8 AG Watson Dorn	300	277	9	50,822	\$44,819	\$6,003	80.4%	\$134	\$5,472	\$36,039	\$12,236	\$12,079	\$45	\$9,320	129.6%
Second Clay Control of the Carolinas 34 27 -2 6,655 S4,700 S1,955 186,6% S302 S1,642 S8,772 S1,179 S2,343 S81 S1,400 167,3%	9	Abbeville	48	45	-2	4,927	\$5,000		60.5%	\$64	\$1,625	\$3,025	\$1,300	\$100	\$2	\$1,400	7.1%
Emerald City Greenwood 120 113 2 21,197 \$19,600 \$25,000 \$32,500 \$10,196 \$5433 \$285 \$25,527 \$4,306 \$32,61 \$555 \$3.074 \$106,196 \$4.09 \$4	9	EClub of the Carolinas			-2	<i>y</i> -	4-)	\$1,955	186.6%		. /	4-)	4)		-	4)	
Part	9	Emerald City	64		6			1 /		\$433	. /						
10	9	Greenwood	120		2	21,197	\$19,600	\$1,597	79.8%	\$141	\$530	\$15,640	\$26,337	\$11,236	\$101	\$26,768	42.0%
Laurens S55 49 -1 6,323 \$9,625 52.5% \$101 \$0 \$55,050 \$5,000 \$2,800 \$56 \$2,750 \$101.8%		A-9 AG Lori Kent	266	250	4	60,278	\$54,300	\$5,978	97.5%	\$215	\$4,082	\$52,964	\$33,121	\$16,940	\$69	\$32,642	51.9%
Laurens S55 49 -1 6,323 \$9,625 52.5% \$101 \$0 \$55,050 \$5,000 \$2,800 \$56 \$2,750 \$101.8%	10	Clinton	25	26	2	4,403	\$5,700		49.1%	\$117	\$0	\$2,800	\$1,140	\$150	\$6	\$1,400	10.7%
Newberry	10	Laurens		_	-1	,	. /		52.5%	\$101	\$0		. ,	\$2,800	\$56	\$2,750	101.8%
Union	10	Newberry	82	79	5	14,325	\$17,250		103.2%	\$241	\$1,245	\$17,800					108.0%
The Foothills The Foothill	10	Union	48	46	4	6,800		\$550	116.6%	\$173	\$560		\$2,575	\$3,805	\$91	\$2,400	158.5%
11 Golden Strip Sunrise 16 15 0 420 \$500 74.0% \$25 \$25 \$370 \$387 \$25 \$2 \$400 6.3% 11 Mauldin 34 30 -1 8,426 \$5,425 \$3,001 96.7% \$169 \$587 \$5,244 \$4,046 \$1,352 \$44 \$1,860 \$72.7% 11 Simpsonville 57 49 -4 7,977 \$7,500 \$477 105.5% \$149 \$2,297 \$7,914 \$2,814 \$1,625 \$31 \$2,500 65.0% 11 Woodruff 16 11 -4 1,500 \$1,500 1.7% \$2 \$0 \$25 \$450 \$25 \$2 \$1,000 \$2.5% A-11 AG Alex Grewe 158 132 -9 23,322 \$17,725 \$5,597 \$4.9% \$107 \$2,909 \$15,053 \$57,724 \$3,052 \$22 \$6,460 \$47.2% 12 Easley 60 51 -4 6,000 \$9,451 13.2% \$23 \$0 \$1,520 \$1,527 \$25 \$0 \$1,120 \$2.2% 12 Greater Greer 20 15 1 5,400 \$1,800 \$3,600 104.2% \$134 \$5700 \$1,875 \$878 \$855 \$61 \$1,000 \$85.5% 12 Greenville Evening 48 36 -6 26,064 \$20,250 \$5,814 103.1% \$497 \$255 \$20,880 \$7,368 \$5,876 \$140 \$3,600 163.2% 12 Pickens 45 43 2 4,273 \$6,868 66.6% \$112 \$225 \$4,575 \$2,487 \$1,350 \$33 \$2,050 65.9% 12 The Foothills 22 19 2 1,100 \$1,600 96.9% \$91 \$0 \$1,800 \$30,130 \$26,160 \$33,356 \$197 \$8,090 412.3% A-12 AG Cathy Golson 195 164 -5 42,837 \$39,969 \$2,868 75.4% \$178 \$1,180 \$30,130 \$26,160 \$33,356 \$197 \$8,090 412.3% A-12 AG Cathy Golson 195 164 -5 42,837 \$39,969 \$2,868 75.4% \$178 \$1,180 \$30,130 \$26,160 \$33,356 \$197 \$8,090 412.3% A-12 AG Cathy Golson 195 164 -5 42,837 \$39,969 \$2,868 75.4% \$178 \$1,180 \$30,130 \$26,160 \$33,356 \$197 \$8,090 412.3% A-12 AG Cathy Golson 195 164 -5 42,837 \$39,969 \$2,868 75.4% \$178 \$1,180 \$30,130 \$26,160 \$33,356 \$197 \$8,090 412.3% A-12 AG Cathy Golson 195 164 -5 42,837 \$39,969 \$2,868 75.4% \$178 \$1,180 \$30,130 \$26,160 \$33,356 \$197 \$8,090 412.3% A-12 AG Cathy Gols		A-10 AG Renee Stubbs	210	200	10	31,851	\$38,825		84.8%	\$173	\$1,805	\$32,935	\$13,251	\$10,805	\$57	\$10,300	104.9%
11 Golden Strip Sunrise 16 15 0 420 \$500 74.0% \$25 \$25 \$370 \$387 \$25 \$2 \$400 6.3% 11 Mauldin 34 30 -1 8,426 \$5,425 \$3,001 96.7% \$169 \$587 \$5,244 \$4,046 \$1,352 \$44 \$1,860 \$72.7% 11 Simpsonville 57 49 -4 7,977 \$7,500 \$477 105.5% \$149 \$2,297 \$7,914 \$2,814 \$1,625 \$31 \$2,500 65.0% 11 Woodruff 16 11 -4 1,500 \$1,500 1.7% \$2 \$0 \$25 \$450 \$25 \$2 \$1,000 \$2.5% A-11 AG Alex Grewe 158 132 -9 23,322 \$17,725 \$5,597 \$4.9% \$107 \$2,909 \$15,053 \$57,724 \$3,052 \$22 \$6,460 \$47.2% 12 Easley 60 51 -4 6,000 \$9,451 13.2% \$23 \$0 \$1,520 \$1,527 \$25 \$0 \$1,120 \$2.2% 12 Greater Greer 20 15 1 5,400 \$1,800 \$3,600 104.2% \$134 \$5700 \$1,875 \$878 \$855 \$61 \$1,000 \$85.5% 12 Greenville Evening 48 36 -6 26,064 \$20,250 \$5,814 103.1% \$497 \$255 \$20,880 \$7,368 \$5,876 \$140 \$3,600 163.2% 12 Pickens 45 43 2 4,273 \$6,868 66.6% \$112 \$225 \$4,575 \$2,487 \$1,350 \$33 \$2,050 65.9% 12 The Foothills 22 19 2 1,100 \$1,600 96.9% \$91 \$0 \$1,800 \$30,130 \$26,160 \$33,356 \$197 \$8,090 412.3% A-12 AG Cathy Golson 195 164 -5 42,837 \$39,969 \$2,868 75.4% \$178 \$1,180 \$30,130 \$26,160 \$33,356 \$197 \$8,090 412.3% A-12 AG Cathy Golson 195 164 -5 42,837 \$39,969 \$2,868 75.4% \$178 \$1,180 \$30,130 \$26,160 \$33,356 \$197 \$8,090 412.3% A-12 AG Cathy Golson 195 164 -5 42,837 \$39,969 \$2,868 75.4% \$178 \$1,180 \$30,130 \$26,160 \$33,356 \$197 \$8,090 412.3% A-12 AG Cathy Golson 195 164 -5 42,837 \$39,969 \$2,868 75.4% \$178 \$1,180 \$30,130 \$26,160 \$33,356 \$197 \$8,090 412.3% A-12 AG Cathy Golson 195 164 -5 42,837 \$39,969 \$2,868 75.4% \$178 \$1,180 \$30,130 \$26,160 \$33,356 \$197 \$8,090 412.3% A-12 AG Cathy Gols	11	Fountain Inn	35	27	0	5,000	\$2,800	\$2.200	53.6%	\$56	02	\$1.500	\$27	\$25	\$1	\$700	3.6%
Mauldin 34 30 -1 8,426 85,425 83,001 96.7% 8169 8587 85,244 \$4,046 \$1,352 \$44 \$1,860 72.7%		l l				/		92,200									
Simpsonville							*	\$3,001				4	4		-	*	
11 Woodruff 16 11 -4 1,500 \$1,500 1.7% \$2 \$0 \$25 \$450 \$25 \$2 \$1,000 \$2.5% A-11 AG Alex Grewe 158 132 -9 23,322 \$17,725 \$5,597 \$4.9% \$107 \$2,909 \$15,053 \$7,724 \$3,052 \$22 \$6,460 \$6,400 \$6,400 \$6,400 \$6,400 \$6,451 \$6,400 \$6,451 \$6,400 \$6,451 \$6,400 \$6,451 \$6,400 \$6,451 \$6,400 \$6,451 \$6,400 \$6,451 \$6,400 \$6,451 \$6,400 \$6,451 \$6,400 \$6,451 \$6,400 \$6,451 \$6,400 \$6,451 \$6,400	11				-4	-, -	4-) -	4 -)				4-)		4)			
12 Easley 60 51 -4 6,000 \$9,451 13.2% \$23 \$0 \$1,527 \$25 \$0 \$1,120 \$2.2% 12 Greater Greer 20 15 1 5,400 \$1,800 \$3,600 104.2% \$134 \$700 \$1,875 \$878 \$855 \$61 \$1,000 \$5,5% 12 Greenville Evening 48 36 -6 26,064 \$20,250 \$5,814 103.1% \$497 \$255 \$20,880 \$7,368 \$5,876 \$140 \$3,600 163.2% 12 Pickens 45 43 2 4,273 \$6,868 66.6% \$112 \$225 \$4,575 \$2,487 \$1,350 \$33 \$2,050 65.9% 12 The Foothills 22 19 2 1,100 \$1,600 96.9% \$91 \$0 \$1,550 \$13,901 \$25,250 \$1,485 \$320 7890.6% A-12 AG Cathy Golson 195 164 -5 42,837 \$39,969 \$2,868 75.4% \$178 \$1,180 \$30,130 \$26,160 \$33,356 \$197 \$8,090 <td>11</td> <td>Woodruff</td> <td>16</td> <td>11</td> <td>-4</td> <td></td> <td>\$1,500</td> <td></td> <td>1.7%</td> <td>\$2</td> <td>\$0</td> <td>\$25</td> <td>\$450</td> <td>\$25</td> <td>\$2</td> <td>\$1,000</td> <td>2.5%</td>	11	Woodruff	16	11	-4		\$1,500		1.7%	\$2	\$0	\$25	\$450	\$25	\$2	\$1,000	2.5%
12 Greater Greer 20 15 1 5,400 \$1,800 \$3,600 \$104.2% \$134 \$700 \$1,875 \$878 \$855 \$61 \$1,000 \$5.5% 12 Greenville Evening 48 36 -6 26,064 \$20,250 \$5,814 \$103.1% \$497 \$255 \$20,880 \$7,368 \$5,876 \$140 \$3,600 \$163.2% 12 Pickens 45 43 2 4,273 \$6,868 66.6% \$112 \$225 \$4,575 \$2,487 \$1,350 \$33 \$2,050 \$65.9% 12 The Foothills 22 19 2 1,100 \$1,600 \$96.9% \$91 \$0 \$1,550 \$13,901 \$25,250 \$1,485 \$320 7890.6% A-12 AG Cathy Golson 195 164 -5 42,837 \$39,969 \$2,868 75.4% \$178 \$1,180 \$30,130 \$26,160 \$33,356 \$197 \$8,090 412.3%		A-11 AG Alex Grewe	158	132	-9	23,322	\$17,725	\$5,597	84.9%	\$107	\$2,909	\$15,053	\$7,724	\$3,052	\$22	\$6,460	47.2%
12 Greater Greer 20 15 1 5,400 \$1,800 \$3,600 \$104.2% \$134 \$700 \$1,875 \$878 \$855 \$61 \$1,000 \$5.5% 12 Greenville Evening 48 36 -6 26,064 \$20,250 \$5,814 \$103.1% \$497 \$255 \$20,880 \$7,368 \$5,876 \$140 \$3,600 \$163.2% 12 Pickens 45 43 2 4,273 \$6,868 66.6% \$112 \$225 \$4,575 \$2,487 \$1,350 \$33 \$2,050 \$65.9% 12 The Foothills 22 19 2 1,100 \$1,600 \$96.9% \$91 \$0 \$1,550 \$13,901 \$25,250 \$1,485 \$320 7890.6% A-12 AG Cathy Golson 195 164 -5 42,837 \$39,969 \$2,868 75.4% \$178 \$1,180 \$30,130 \$26,160 \$33,356 \$197 \$8,090 412.3%	12	Fasley	60	51	_1	6,000	\$9.451		13.2%	\$23	0.2	\$1.250	\$1 527	\$25	\$0	\$1 120	2 20%
12 Greenville Evening 48 36 -6 26,064 \$20,250 \$5,814 103.1% \$497 \$255 \$20,880 \$7,368 \$5,876 \$140 \$3,600 163.2% 12 Pickens 45 43 2 4,273 \$6,868 66.6% \$112 \$225 \$4,575 \$2,487 \$1,350 \$33 \$2,050 65.9% 12 The Foothills 22 19 2 1,100 \$1,600 96.9% \$91 \$0 \$1,550 \$13,901 \$25,250 \$1,485 \$320 7890.6% A-12 AG Cathy Golson 195 164 -5 42,837 \$39,969 \$2,868 75.4% \$178 \$1,180 \$30,130 \$26,160 \$33,356 \$197 \$8,090 412.3%		,				- /	. /	\$3,600				4)	. ,			-	
12 Pickens 45 43 2 4,273 \$6,868 66.6% \$112 \$225 \$4,575 \$2,487 \$1,350 \$33 \$2,050 65.9% 12 The Foothills 22 19 2 1,100 \$1,600 96.9% \$91 \$0 \$1,550 \$13,901 \$25,250 \$1,485 \$320 7890.6% A-12 AG Cathy Golson 195 164 -5 42,837 \$39,969 \$2,868 75.4% \$178 \$1,180 \$30,130 \$26,160 \$33,356 \$197 \$8,090 412.3%						-,		4-)			4.00					7)	
12 The Foothills 22 19 2 1,100 \$1,600 96.9% \$91 \$0 \$1,550 \$13,901 \$25,250 \$1,485 \$320 7890.6% A-12 AG Cathy Golson 195 164 -5 42,837 \$39,969 \$2,868 75.4% \$178 \$1,180 \$30,130 \$26,160 \$33,356 \$197 \$8,090 412.3%						/		ψυ,σ14				. ,				4-7	
A-12 AG Cathy Golson 195 164 -5 42,837 \$39,969 \$2,868 75.4% \$178 \$1,180 \$30,130 \$26,160 \$33,356 \$197 \$8,090 412.3%							. /										
		A-12 AG Cathy Golson		164		,	4)	\$2,868	75.4%		\$1,180						412.3%
	Distr	ict 7750				30,000					\$0	\$0	\$0	\$0			
Totals 2936 2,674 17 478,378 \$428,717 \$49,661 94.0% \$152 \$52,288 \$402,821 \$164,872 \$150,212 \$57 \$132,383 113.5%	Disti		2026	2.674	17	20,000	£/20 717	\$40,661	04.00/	£152	\$0	\$0	* .			£122 202	112 50/

Area Summary

	7/1/2018 Member Goal	Current Members 6-30-18	Member Gain 6-30-18	AF Actual 2016-17	AF Goal 2017-18	AF Goal Shortfall vs. LY	% of AF Goal Achieved 2017-18	AF Per Capita 2017-18	AF Month	AF YTD 2017-18	Polio Actual 2016-17	Polio YTD 2017-18	Polio Per Capita 2017-18	Polio Goal 2017-18	Polio % of Goal
A-1 AG Crossie Cox	286	276	21	42,960	\$39,205	\$3,755	112.7%	\$173	\$7,395	\$44,192	\$10,781	\$12,980	\$51	\$10,915	118.9%
A-2 AG Frank Cox	155	138	-8	19,464	\$18,837	\$627	94.3%	\$122	\$2,474	\$17,760	\$8,489	\$7,509	\$51	\$6,284	119.5%
A-3 AG Mike Taylor	429	385	7	80,976	\$81,360		82.6%	\$178	\$2,692	\$67,231	\$17,405	\$21,552	\$57	\$14,587	147.8%
A-4 AG Pete Crandall	300	292	14	15,970	\$14,140	\$1,830	162.1%	\$82	\$10,043	\$22,923	\$15,989	\$13,582	\$49	\$15,056	90.2%
A-5 AG Rob Hanley	151	140	-6	19,188	\$19,535		95.5%	\$128	\$4,082	\$18,649	\$7,941	\$6,555	\$45	\$7,079	92.6%
A-6 AG Mary Sieck	268	217	-20	49,897	\$48,040	\$1,857	99.0%	\$201	\$3,576	\$47,561	\$6,912	\$5,291	\$22	\$5,700	92.8%
A-7 AG Rebecca Melton	218	203	0	10,813	\$11,962		145.3%	\$86	\$6,578	\$17,384	\$4,864	\$6,510	\$32	\$5,950	109.4%
A-8 AG Watson Dorn	300	277	9	50,822	\$44,819	\$6,003	80.4%	\$134	\$5,472	\$36,039	\$12,236	\$12,079	\$45	\$9,320	129.6%
A-9 AG Lori Kent	266	250	4	60,278	\$54,300	\$5,978	97.5%	\$215	\$4,082	\$52,964	\$33,121	\$16,940	\$69	\$32,642	51.9%
A-10 AG Renee Stubbs	210	200	10	31,851	\$38,825		84.8%	\$173	\$1,805	\$32,935	\$13,251	\$10,805	\$57	\$10,300	104.9%
A-11 AG Alex Grewe	158	132	-9	23,322	\$17,725	\$5,597	84.9%	\$107	\$2,909	\$15,053	\$7,724	\$3,052	\$22	\$6,460	47.2%
A-12 AG Cathy Golson	195	164	-5	42,837	\$39,969	\$2,868	75.4%	\$178	\$1,180	\$30,130	\$26,160	\$33,356	\$197	\$8,090	412.3%
Totals	2936	2674	17	448,378	428,717	\$28,515	94.0%	\$152	\$52,288	\$402,821	\$164,872	\$150,212	\$57	\$132,383	113.5%

Top Giving Clubs (Annual Fund)

Top Clubs by % of AF Goal Achieved

1	Spartanburg	365%
2	EClub of the Carolinas	187%
3	Seneca	186%
4	Lancaster Breakfast	185%
5	Chester	149%

Top Clubs by AF Per Capita

1	Greenville Evening	\$497.14
2	Emerald City	\$432.66
3	Fort Mill	\$359.68
4	EClub of the Carolinas	\$302.49
5	Pleasantburg	\$272.49

Top Clubs by Total AF Giving

1	Greenville	\$46,108
2	Fort Mill	\$30,573
3	Emerald City	\$25,527
4	Aiken	\$25,283
5	Greenville Evening	\$20,880

Top Giving Clubs (Polio)

Top Clubs by % of Polio Goal Achieved

1 The Foothills	7891%
2 Gaffney	720%
3 Walhalla	460%
4 Twin City of Batesburg-Leesville	252%
5 Batesburg-Leesville	251%

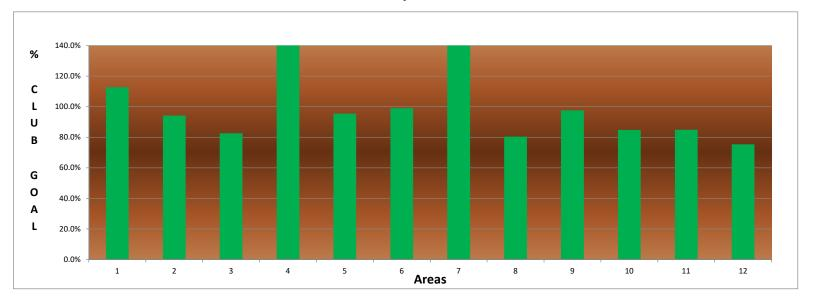
Top Clubs by Total Polio Giving

1 The Foothills	\$25,250
2 Greenville	\$11,580
3 Greenwood	\$11,236
4 Spartanburg	\$10,850
5 Pleasantburg	\$6,922

- 24 Clubs have achieved 100% of their AF Goal
- 36 Clubs have achieved 75% of their AF Goal
- 34 Clubs have achieved 100% of their Polio Goal
- 17 Clubs are over \$150 AF Per Capita
- 35 Clubs are over \$100 AF Per Capita
- 0 Clubs have given \$5 Total to the AF (Zero Giving)
- 0 Clubs have given \$5 Total to Polio (Zero Giving)
- 3 Areas have achieved 100% of their AF Goal
- 12 Areas have achieved 75% of their AF Goal
- 2 Areas are over \$200 AF Per Capita
- 10 Areas are over \$100 AF Per Capita

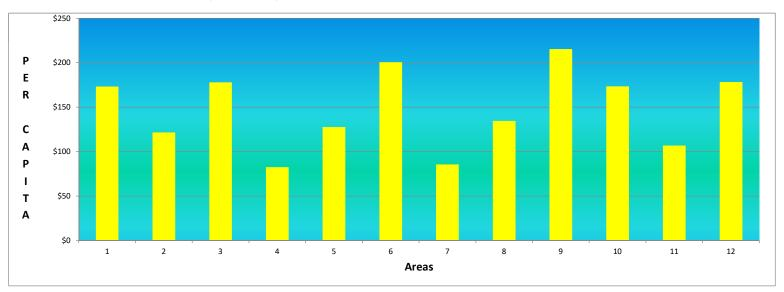


% of Club AF Goal Achieved - By Area



AF Per Capita - By Area





All Clubs Ranked by % of AF Goal Achieved

1	Spartanburg	365%
2	EClub of the Carolinas	187%
3	Seneca	186%
4	Lancaster Breakfast	185%
5	Chester	149%
6	North Greenville	149%
7	Winnsboro	144%
8	Greater Anderson	143%
9	Inman	143%
10	Pleasantburg	140%
11	Anderson	120%
12	Union	117%
13	Gaffney	116%
14	Lancaster	116%
15	Spartan West	114%
16	North Spartanburg	114%
17	Lake Wylie	112%
18	Simpsonville	106%
19	Greater Greer	104%
20	Newberry	103%
21	Greenville Evening	103%
22	Emerald City	102%
23	Rock Hill	101%
24	North Augusta	100%
25	Fort Mill	98%
26		97%
27	Mauldin	97%
28	Seneca Golden Corner	96%
29	Clemson	94%
30	Indian Land	93%

All Clubs Ranked by % of Polio Goal Achieved

1	The Foothills	7891%
2	Gaffney	720%
3	Walhalla	460%
4	Twin City of Batesburg-Leesville	252%
5	Batesburg-Leesville	251%
6	Chester	238%
7	Greenville	190%
8	Lake Wylie	172%
9	EClub of the Carolinas	167%
10	Greenville Evening	163%
11	Union	159%
12	Aiken Sunrise	156%
13	Greenville Breakfast	142%
14	Winnsboro	138%
15	Inman	138%
16	Pleasantburg	136%
17	Anderson	132%
18	Clemson-Calhoun	121%
19	Greater Anderson	116%
20	Westminster	115%
21	Fort Mill	115%
22	Aiken	113%
23	Newberry	108%
24	Emerald City	106%
25	Lancaster Breakfast	105%
26	North Spartanburg	103%
27	Laurens	102%
28	Clemson	97%
29	York	91%
30	Spartanburg	90%

31 York	91%
32 Twin City of Batesburg-Leesville	90%
33 Aiken	81%
34 Aiken Sunrise	81%
35 Greenwood	80%
36 Greenville	75%
37 Golden Strip Sunrise	74%
38 Westminster	73%
39 Clemson-Calhoun	70%
40 Clover	68%
41 Pickens	67%
42 Blacksburg	67%
43 Abbeville	61%
44 Greenville East	59%
45 Fountain Inn	54%
46 Laurens	52%
47 Greenville Breakfast	52%
48 Clinton	49%
49 Batesburg-Leesville	41%
50 Fair Play	37%
51 Walhalla	33%
52 Easley	13%
53 Woodruff	2%

31	Blacksburg	90%
32	North Greenville	87%
33	Greater Greer	86%
34	Seneca Golden Corner	80%
35	Mauldin	73%
36	Rock Hill	66%
37	Pickens	66%
38	Simpsonville	65%
39	Clover	64%
40	Seneca	54%
41	Spartan West	53%
42	Greenville East	45%
43	Greenwood	42%
44	Indian Land	30%
45	Lancaster	30%
46	North Augusta	20%
47	Clinton	11%
48	Abbeville	7%
49	Golden Strip Sunrise	6%
50	Fair Play	4%
51	Fountain Inn	4%
52	Woodruff	3%
53	Easley	2%

All Clubs Ranked by AF Per Capita

Greenville Evening			A
3 Fort Mill \$359.68 4 EClub of the Carolinas \$302.49 5 Pleasantburg \$272.49 6 Greater Anderson \$242.11 7 Newberry \$240.54 8 York \$219.47 9 North Spartanburg \$193.04 10 Twin City of Batesburg-Leesville \$185.61 11 Anderson \$176.16 12 Greenville \$175.32 13 Seneca \$174.14 14 Union \$173.45 15 Lake Wylie \$172.38 16 Mauldin \$169.16 17 Seneca Golden Corner \$152.73 18 Simpsonville \$149.31 19 Westminster \$143.82 20 Greenville Breakfast \$143.80 21 Inman \$142.50 22 Clemson \$141.33 23 Greenwood \$140.90 24 Greenville East \$139.80 25 Aiken \$139.69 North Augusta \$134.17 27 Greater Greer \$133.93 North Greenville \$118.38 30 Clinton \$116.6	1	Greenville Evening	\$497.14
4 EClub of the Carolinas \$302.49 5 Pleasantburg \$272.49 6 Greater Anderson \$242.11 7 Newberry \$240.54 8 York \$219.47 9 North Spartanburg \$193.04 10 Twin City of Batesburg-Leesville \$185.61 11 Anderson \$176.16 12 Greenville \$175.32 13 Seneca \$174.14 14 Union \$173.45 15 Lake Wylie \$172.38 16 Mauldin \$169.16 17 Seneca Golden Corner \$152.73 18 Simpsonville \$149.31 19 Westminster \$143.82 20 Greenville Breakfast \$143.00 21 Inman \$142.50 22 Clemson \$141.33 23 Greenville East \$139.80 25 Aiken \$139.69 26 North Augusta \$134.17 27 Greater Greer \$133.93	2	•	
5 Pleasantburg \$272.49 6 Greater Anderson \$242.11 7 Newberry \$240.54 8 York \$219.47 9 North Spartanburg \$193.04 10 Twin City of Batesburg-Leesville \$185.61 11 Anderson \$176.16 12 Greenville \$175.32 13 Seneca \$174.14 14 Union \$173.45 15 Lake Wylie \$172.38 16 Mauldin \$169.16 17 Seneca Golden Corner \$152.73 18 Simpsonville \$149.31 19 Westminster \$143.82 20 Greenville Breakfast \$143.00 21 Inman \$142.50 22 Clemson \$141.33 23 Greenwood \$140.90 24 Greenville East \$139.80 25 Aiken \$139.69 26 North Augusta \$134.17 27 Greater Greer \$133.93 3 North Greenville \$118.38 30 Clinton \$116.67 31 Indian Land \$116.48 32 Pickens \$111.59	3	Fort Mill	
6 Greater Anderson \$242.11 7 Newberry \$240.54 8 York \$219.47 9 North Spartanburg \$193.04 10 Twin City of Batesburg-Leesville \$185.61 11 Anderson \$176.16 12 Greenville \$175.32 13 Seneca \$174.14 14 Union \$173.45 15 Lake Wylie \$172.38 16 Mauldin \$169.16 17 Seneca Golden Corner \$152.73 18 Simpsonville \$149.31 19 Westminster \$143.82 20 Greenville Breakfast \$143.00 21 Inman \$142.50 22 Clemson \$141.33 23 Greenwood \$140.90 24 Greenville East \$139.80 25 Aiken \$139.80 26 North Augusta \$134.17 27 Greater Greer \$133.93 28 North Greenville \$121.18 29 Aiken Sunrise \$118.38 30 Clinton \$116.67 31 Indian Land \$116.48 32 Pickens \$111.59	4	EClub of the Carolinas	
7 Newberry \$240.54 8 York \$219.47 9 North Spartanburg \$193.04 10 Twin City of Batesburg-Leesville \$185.61 11 Anderson \$176.16 12 Greenville \$175.32 13 Seneca \$174.14 14 Union \$173.45 15 Lake Wylie \$172.38 16 Mauldin \$169.16 17 Seneca Golden Corner \$152.73 18 Simpsonville \$149.31 19 Westminster \$143.82 20 Greenville Breakfast \$143.00 21 Inman \$142.50 22 Clemson \$141.33 23 Greenwood \$140.90 24 Greenville East \$139.80 25 Aiken \$139.69 26 North Augusta \$134.17 27 Greater Greer \$133.93 28 North Greenville \$121.18 29 Aiken Sunrise \$118.38 30 Clinton \$116.67 31 Indian Land \$116.48 32 Pickens \$111.59	5	Pleasantburg	\$272.49
8 York \$219.47 9 North Spartanburg \$193.04 10 Twin City of Batesburg-Leesville \$185.61 11 Anderson \$176.16 12 Greenville \$175.32 13 Seneca \$174.14 14 Union \$173.45 15 Lake Wylie \$172.38 16 Mauldin \$169.16 17 Seneca Golden Corner \$152.73 18 Simpsonville \$149.31 19 Westminster \$143.82 20 Greenville Breakfast \$143.00 21 Inman \$142.50 22 Clemson \$141.33 23 Greenwood \$140.90 24 Greenville East \$139.80 25 Aiken \$139.69 26 North Augusta \$134.17 27 Greater Greer \$133.93 28 North Greenville \$121.18 29 Aiken Sunrise \$118.38 30 Clinton \$116.67 31 Indian Land \$116.48 32 Pickens \$111.59	6	Greater Anderson	\$242.11
9 North Spartanburg \$193.04 10 Twin City of Batesburg-Leesville \$185.61 11 Anderson \$176.16 12 Greenville \$175.32 13 Seneca \$174.14 14 Union \$173.45 15 Lake Wylie \$172.38 16 Mauldin \$169.16 17 Seneca Golden Corner \$152.73 18 Simpsonville \$149.31 19 Westminster \$143.82 20 Greenville Breakfast \$143.00 21 Inman \$142.50 22 Clemson \$141.33 23 Greenwood \$140.90 24 Greenville East \$139.80 25 Aiken \$139.69 26 North Augusta \$134.17 27 Greater Greer \$133.93 28 North Greenville \$121.18 29 Aiken Sunrise \$118.38 30 Clinton \$116.67 31 Indian Land \$116.48 32 Pickens \$111.59	7	Newberry	\$240.54
10 Twin City of Batesburg-Leesville \$185.61 11 Anderson \$176.16 12 Greenville \$175.32 13 Seneca \$174.14 14 Union \$173.45 15 Lake Wylie \$172.38 16 Mauldin \$169.16 17 Seneca Golden Corner \$152.73 18 Simpsonville \$149.31 19 Westminster \$143.82 20 Greenville Breakfast \$143.00 21 Inman \$142.50 22 Clemson \$141.33 23 Greenwood \$140.90 24 Greenville East \$139.80 25 Aiken \$139.69 26 North Augusta \$134.17 27 Greater Greer \$133.93 28 North Greenville \$111.18 29 Aiken Sunrise \$118.38 30 Clinton \$116.67 31 Indian Land \$116.48 32 Pickens \$111.59	8	York	\$219.47
11 Anderson \$176.16 12 Greenville \$175.32 13 Seneca \$174.14 14 Union \$173.45 15 Lake Wylie \$172.38 16 Mauldin \$169.16 17 Seneca Golden Corner \$152.73 18 Simpsonville \$149.31 19 Westminster \$143.82 20 Greenville Breakfast \$143.00 21 Inman \$142.50 22 Clemson \$141.33 23 Greenwood \$140.90 24 Greenville East \$139.80 25 Aiken \$139.69 26 North Augusta \$134.17 27 Greater Greer \$133.93 28 North Greenville \$121.18 29 Aiken Sunrise \$118.38 30 Clinton \$116.67 31 Indian Land \$116.48 32 Pickens \$111.59	9	North Spartanburg	\$193.04
12 Greenville \$175.32 13 Seneca \$174.14 14 Union \$173.45 15 Lake Wylie \$172.38 16 Mauldin \$169.16 17 Seneca Golden Corner \$152.73 18 Simpsonville \$149.31 19 Westminster \$143.82 20 Greenville Breakfast \$143.00 21 Inman \$142.50 22 Clemson \$141.33 23 Greenwood \$140.90 24 Greenville East \$139.80 25 Aiken \$139.69 26 North Augusta \$134.17 27 Greater Greer \$133.93 28 North Greenville \$121.18 29 Aiken Sunrise \$118.38 30 Clinton \$116.67 31 Indian Land \$116.48 32 Pickens \$111.59	10	Twin City of Batesburg-Leesville	\$185.61
13 Seneca \$174.14 14 Union \$173.45 15 Lake Wylie \$172.38 16 Mauldin \$169.16 17 Seneca Golden Corner \$152.73 18 Simpsonville \$149.31 19 Westminster \$143.82 20 Greenville Breakfast \$143.00 21 Inman \$142.50 22 Clemson \$141.33 23 Greenwood \$140.90 24 Greenville East \$139.80 25 Aiken \$139.69 26 North Augusta \$134.17 27 Greater Greer \$133.93 28 North Greenville \$121.18 29 Aiken Sunrise \$118.38 30 Clinton \$116.67 31 Indian Land \$116.48 32 Pickens \$111.59	11	Anderson	\$176.16
14 Union \$173.45 15 Lake Wylie \$172.38 16 Mauldin \$169.16 17 Seneca Golden Corner \$152.73 18 Simpsonville \$149.31 19 Westminster \$143.82 20 Greenville Breakfast \$143.00 21 Inman \$142.50 22 Clemson \$141.33 23 Greenwood \$140.90 24 Greenville East \$139.80 25 Aiken \$139.69 26 North Augusta \$134.17 27 Greater Greer \$133.93 28 North Greenville \$121.18 29 Aiken Sunrise \$118.38 30 Clinton \$116.67 31 Indian Land \$116.48 32 Pickens \$111.59	12	Greenville	\$175.32
15 Lake Wylie \$172.38 16 Mauldin \$169.16 17 Seneca Golden Corner \$152.73 18 Simpsonville \$149.31 19 Westminster \$143.82 20 Greenville Breakfast \$143.00 21 Inman \$142.50 22 Clemson \$141.33 23 Greenwood \$140.90 24 Greenville East \$139.80 25 Aiken \$139.69 26 North Augusta \$134.17 27 Greater Greer \$133.93 28 North Greenville \$121.18 29 Aiken Sunrise \$118.38 30 Clinton \$116.67 31 Indian Land \$116.48 32 Pickens \$111.59	13	Seneca	\$174.14
16 Mauldin \$169.16 17 Seneca Golden Corner \$152.73 18 Simpsonville \$149.31 19 Westminster \$143.82 20 Greenville Breakfast \$143.00 21 Inman \$142.50 22 Clemson \$141.33 23 Greenwood \$140.90 24 Greenville East \$139.80 25 Aiken \$139.69 26 North Augusta \$134.17 27 Greater Greer \$133.93 28 North Greenville \$121.18 29 Aiken Sunrise \$118.38 30 Clinton \$116.67 31 Indian Land \$116.48 32 Pickens \$111.59	14	Union	\$173.45
17 Seneca Golden Corner \$152.73 18 Simpsonville \$149.31 19 Westminster \$143.82 20 Greenville Breakfast \$143.00 21 Inman \$142.50 22 Clemson \$141.33 23 Greenwood \$140.90 24 Greenville East \$139.80 25 Aiken \$139.69 26 North Augusta \$134.17 27 Greater Greer \$133.93 28 North Greenville \$121.18 29 Aiken Sunrise \$118.38 30 Clinton \$116.67 31 Indian Land \$116.48 32 Pickens \$111.59	15	Lake Wylie	\$172.38
18 Simpsonville \$149.31 19 Westminster \$143.82 20 Greenville Breakfast \$143.00 21 Inman \$142.50 22 Clemson \$141.33 23 Greenwood \$140.90 24 Greenville East \$139.80 25 Aiken \$139.69 26 North Augusta \$134.17 27 Greater Greer \$133.93 28 North Greenville \$121.18 29 Aiken Sunrise \$118.38 30 Clinton \$116.67 31 Indian Land \$116.48 32 Pickens \$111.59	16	Mauldin	\$169.16
19 Westminster \$143.82 20 Greenville Breakfast \$143.00 21 Inman \$142.50 22 Clemson \$141.33 23 Greenwood \$140.90 24 Greenville East \$139.80 25 Aiken \$139.69 26 North Augusta \$134.17 27 Greater Greer \$133.93 28 North Greenville \$121.18 29 Aiken Sunrise \$118.38 30 Clinton \$116.67 31 Indian Land \$116.48 32 Pickens \$111.59	17	Seneca Golden Corner	\$152.73
20 Greenville Breakfast \$143.00 21 Inman \$142.50 22 Clemson \$141.33 23 Greenwood \$140.90 24 Greenville East \$139.80 25 Aiken \$139.69 26 North Augusta \$134.17 27 Greater Greer \$133.93 28 North Greenville \$121.18 29 Aiken Sunrise \$118.38 30 Clinton \$116.67 31 Indian Land \$116.48 32 Pickens \$111.59	18	Simpsonville	\$149.31
21 Inman \$142.50 22 Clemson \$141.33 23 Greenwood \$140.90 24 Greenville East \$139.80 25 Aiken \$139.69 26 North Augusta \$134.17 27 Greater Greer \$133.93 28 North Greenville \$121.18 29 Aiken Sunrise \$118.38 30 Clinton \$116.67 31 Indian Land \$116.48 32 Pickens \$111.59	19	Westminster	\$143.82
22 Clemson \$141.33 23 Greenwood \$140.90 24 Greenville East \$139.80 25 Aiken \$139.69 26 North Augusta \$134.17 27 Greater Greer \$133.93 28 North Greenville \$121.18 29 Aiken Sunrise \$118.38 30 Clinton \$116.67 31 Indian Land \$116.48 32 Pickens \$111.59	20	Greenville Breakfast	\$143.00
23 Greenwood \$140.90 24 Greenville East \$139.80 25 Aiken \$139.69 26 North Augusta \$134.17 27 Greater Greer \$133.93 28 North Greenville \$121.18 29 Aiken Sunrise \$118.38 30 Clinton \$116.67 31 Indian Land \$116.48 32 Pickens \$111.59	21	Inman	\$142.50
24 Greenville East \$139.80 25 Aiken \$139.69 26 North Augusta \$134.17 27 Greater Greer \$133.93 28 North Greenville \$121.18 29 Aiken Sunrise \$118.38 30 Clinton \$116.67 31 Indian Land \$116.48 32 Pickens \$111.59	22	Clemson	\$141.33
25 Aiken \$139.69 26 North Augusta \$134.17 27 Greater Greer \$133.93 28 North Greenville \$121.18 29 Aiken Sunrise \$118.38 30 Clinton \$116.67 31 Indian Land \$116.48 32 Pickens \$111.59	23	Greenwood	\$140.90
26 North Augusta \$134.17 27 Greater Greer \$133.93 28 North Greenville \$121.18 29 Aiken Sunrise \$118.38 30 Clinton \$116.67 31 Indian Land \$116.48 32 Pickens \$111.59	24	Greenville East	\$139.80
27 Greater Greer \$133.93 28 North Greenville \$121.18 29 Aiken Sunrise \$118.38 30 Clinton \$116.67 31 Indian Land \$116.48 32 Pickens \$111.59	25	Aiken	\$139.69
28 North Greenville \$121.18 29 Aiken Sunrise \$118.38 30 Clinton \$116.67 31 Indian Land \$116.48 32 Pickens \$111.59	26	North Augusta	\$134.17
29 Aiken Sunrise \$118.38 30 Clinton \$116.67 31 Indian Land \$116.48 32 Pickens \$111.59	27	Greater Greer	\$133.93
30 Clinton \$116.67 31 Indian Land \$116.48 32 Pickens \$111.59	28	North Greenville	\$121.18
31 Indian Land \$116.48 32 Pickens \$111.59	29	Aiken Sunrise	\$118.38
32 Pickens \$111.59	30	Clinton	\$116.67
the state of the s	31	Indian Land	\$116.48
33 Gaffney \$107.86	32	Pickens	\$111.59
	33	Gaffney	\$107.86

All Clubs Ranked by Polio Per Capita

1	The Foothills	\$1,485.29
2	Pleasantburg	\$160.99
3	Greenville Evening	\$139.90
4	Clover	\$128.14
5	Walhalla	\$118.97
6	Batesburg-Leesville	\$118.29
7	Greenwood	\$101.23
8	Union	\$90.60
9	Greenville Breakfast	\$86.67
10	Twin City of Batesburg-Leesville	\$83.89
11	Aiken Sunrise	\$82.65
12	Anderson	\$80.96
13	EClub of the Carolinas	\$80.78
14	Chester	\$78.15
15	Clemson-Calhoun	\$72.32
16	Greater Greer	\$61.07
17	Westminster	\$60.70
18	Spartanburg	\$57.41
19	Lake Wylie	\$57.19
20	Laurens	\$56.00
21	Emerald City	\$55.27
22	Newberry	\$54.73
23	Greater Anderson	\$53.85
24	York	\$47.84
25	North Spartanburg	\$44.35
26	Greenville	\$44.03
27	Mauldin	\$43.61
28	Seneca Golden Corner	\$36.36
29	Blacksburg	\$34.62
30	North Greenville	\$34.21
31	Pickens	\$32.93
32	Winnsboro	\$30.89
33	Simpsonville	\$30.66

34 Spartan West	\$105.37
35 Laurens	\$101.00
36 Clemson-Calhoun	\$98.57
37 Rock Hill	\$98.12
38 Lancaster Breakfast	\$91.20
39 The Foothills	\$91.18
40 Winnsboro	\$83.93
41 Lancaster	\$83.43
42 Chester	\$82.69
43 Clover	\$80.41
44 Abbeville	\$64.36
45 Batesburg-Leesville	\$57.38
46 Fountain Inn	\$55.56
47 Blacksburg	\$51.23
48 Spartanburg	\$48.25
49 Walhalla	\$34.48
50 Fair Play	\$33.33
51 Golden Strip Sunrise	\$24.67
52 Easley	\$22.73
53 Woodruff	\$1.67

	·	
34	Aiken	\$30.38
35	Fort Mill	\$26.94
36	Seneca	\$25.43
37	Greenville East	\$23.68
38	Clemson	\$21.84
39	Gaffney	\$20.11
40	Spartan West	\$19.44
41	Inman	\$17.24
42	Rock Hill	\$16.02
43	Lancaster	\$15.00
44	North Augusta	\$13.89
45	Lancaster Breakfast	\$8.61
46	Clinton	\$6.25
47	Indian Land	\$5.36
48	Abbeville	\$2.13
49	Fair Play	\$1.67
50	Golden Strip Sunrise	\$1.67
51	Woodruff	\$1.67
52	Fountain Inn	\$0.93
53	Easley	\$0.45

All Clubs Ranked by Total AF Giving

	Greenville	¢46 100
1		\$46,108
2	Fort Mill	\$30,573
3	Emerald City	\$25,527
4	Aiken	\$25,283
5	Greenville Evening	\$20,880
6	Newberry	\$17,800
7	Greater Anderson	\$17,190
8	Greenwood	\$15,640
9	Clemson	\$13,144
10	Pleasantburg	\$11,717
11	Anderson	\$11,098
12	Rock Hill	\$10,107
13	Spartanburg	\$9,120
14	EClub of the Carolinas	\$8,772
15	York	\$8,340
16	North Spartanburg	\$8,108
17	Seneca	\$8,010
18	Simpsonville	\$7,914
19	Gaffney	\$7,874
20	Union	\$7,285
21	Lancaster Breakfast	\$5,563
22	Mauldin	\$5,244
23	Laurens	\$5,050
24	Lancaster	\$5,006
25	Westminster	\$4,890
26	North Greenville	\$4,605
27	Pickens	\$4,575
28	Chester	\$4,465
29	Aiken Sunrise	\$4,025
30	Lake Wylie	\$3,620
31	Seneca Golden Corner	\$3,360
32	Twin City of Batesburg-Leesville	\$3,341
	· · · · · · · · · · · · · · · · · · ·	

All Clubs Ranked by Total Polio Giving

1	The Foothills	\$25,250
2	Greenville	\$11,580
3	Greenwood	\$11,236
4	Spartanburg	\$10,850
5	Pleasantburg	\$6,922
6	Greenville Evening	\$5,876
7	Aiken	\$5,498
8	Anderson	\$5,101
9	Chester	\$4,220
10	Newberry	\$4,050
11	Greater Anderson	\$3,824
12	Union	\$3,805
13	Walhalla	\$3,450
14	Emerald City	\$3,261
15	Clover	\$2,819
16	Aiken Sunrise	\$2,810
17	Laurens	\$2,800
18	EClub of the Carolinas	\$2,343
19	Fort Mill	\$2,290
20	Westminster	\$2,064
21	Clemson	\$2,031
22	Clemson-Calhoun	\$2,025
23	Batesburg-Leesville	\$2,011
24	North Spartanburg	\$1,863
25	York	\$1,818
26	Rock Hill	\$1,650
27	Simpsonville	\$1,625
28	Twin City of Batesburg-Leesville	\$1,510
29	Gaffney	\$1,468
30	Mauldin	\$1,352
31	Pickens	\$1,350
32	Greenville Breakfast	\$1,300

33 Indian Land	\$3,261
34 Abbeville	\$3,025
35 Inman	\$2,850
36 Spartan West	\$2,845
37 Clinton	\$2,800
38 Clemson-Calhoun	\$2,760
39 Greenville East	\$2,656
40 North Augusta	\$2,415
41 Winnsboro	\$2,350
42 Greenville Breakfast	\$2,145
43 Greater Greer	\$1,875
44 Clover	\$1,769
45 The Foothills	\$1,550
46 Fountain Inn	\$1,500
47 Easley	\$1,250
48 Walhalla	\$1,000
49 Batesburg-Leesville	\$975
50 Blacksburg	\$666
51 Fair Play	\$500
52 Golden Strip Sunrise	\$370
53 Woodruff	\$25

All Areas Ranked by % of AF Goal Achieved

1 A-4 AG Pete Crandall	162.1%
2 A-7 AG Rebecca Melton	145.3%
3 A-1 AG Crossie Cox	112.7%
4 A-6 AG Mary Sieck	99.0%
5 A-9 AG Lori Kent	97.5%
6 A-5 AG Rob Hanley	95.5%
7 A-2 AG Frank Cox	94.3%
8 A-11 AG Alex Grewe	84.9%
9 A-10 AG Renee Stubbs	84.8%
10 A-3 AG Mike Taylor	82.6%
11 A-8 AG Watson Dorn	80.4%
12 A-12 AG Cathy Golson	75.4%

33	North Greenville	\$1,300
34	Lake Wylie	\$1,201
35	Seneca	\$1,170
36	Lancaster	\$900
37	Winnsboro	\$865
38	Greater Greer	\$855
39	Seneca Golden Corner	\$800
40	Spartan West	\$525
41	Lancaster Breakfast	\$525
42	Greenville East	\$450
43	Blacksburg	\$450
44	Inman	\$345
45	North Augusta	\$250
46	Indian Land	\$150
47	Clinton	\$150
48	Abbeville	\$100
49	Fair Play	\$25
50	Fountain Inn	\$25
51	Golden Strip Sunrise	\$25
52	Woodruff	\$25
53	Easley	\$25

All Areas Ranked by AF Per Capita

1 A-9 AG Lori Kent	\$215.30
2 A-6 AG Mary Sieck	\$200.68
3 A-12 AG Cathy Golson	\$178.28
4 A-3 AG Mike Taylor	\$177.86
5 A-10 AG Renee Stubbs	\$173.34
6 A-1 AG Crossie Cox	\$173.30
7 A-8 AG Watson Dorn	\$134.48
8 A-5 AG Rob Hanley	\$127.73
9 A-2 AG Frank Cox	\$121.65
10 A-11 AG Alex Grewe	\$106.76
11 A-7 AG Rebecca Melton	\$85.64
12 A-4 AG Pete Crandall	\$82.46

All Areas Ranked by Total AF Giving

A-3 AG Mike Taylor	\$67,231
A-9 AG Lori Kent	\$52,964
A-6 AG Mary Sieck	\$47,561
A-1 AG Crossie Cox	\$44,192
A-8 AG Watson Dorn	\$36,039
A-10 AG Renee Stubbs	\$32,935
A-12 AG Cathy Golson	\$30,130
A-4 AG Pete Crandall	\$22,923
A-5 AG Rob Hanley	\$18,649
A-2 AG Frank Cox	\$17,760
A-7 AG Rebecca Melton	\$17,384
A-11 AG Alex Grewe	\$15,053
	A-9 AG Lori Kent A-6 AG Mary Sieck A-1 AG Crossie Cox A-8 AG Watson Dorn A-10 AG Renee Stubbs A-12 AG Cathy Golson A-4 AG Pete Crandall A-5 AG Rob Hanley A-2 AG Frank Cox A-7 AG Rebecca Melton